



GET THE LOOK

What's your Style?

When building, renovating or designing your home or accommodation interior, the overall intent is to create a unique experience. Whether it be your residential dwelling or accommodation, the space should evoke a feeling of comfort; an oasis that you can retreat to.



Forecasted to be popular in 2021 with carefully curated high end quality pieces and materials; the effortless sophistication of neutral luxe is perfect for any interior. The neutral colour palette paired with luxurious materials such as marble, sculptural ornaments and plush furniture strikes a balance of refined and homely warmth.



Sustainable, organic elements that connect the indoor space with the outdoor will remain a key trend in 2021. Designers focus on sustainable design, with prominence to ethically made items and refurbished pieces. Forecasted trends include: natural fabrics, renewable resources, indoor plants, raw materials and subtle colours that evoke emotion. Colour palettes feature: Warm beiges, lush greens, warm yellow to compliment.



Old world charm meets industrial chic, this is a style that incorporates the old with the new. Inspired by raw vintage pieces, industrial open planned spaces, and modern clean lines. Merging turn-of-the-century elements with urban living. With a key focus on architectural materials such as exposed brick, high beamed ceilings, steel/metal, and concrete.

3

LEGEND

Select the right furniture for your door.





and Bedrooms.





Entrance

External entry doors you would like to lock: Front Doors, Back Doors and Garage Doors.

Privacy Set
Interior doors you would like to
lock: Bathroom, Study / Office

Passage Set

Interior doors you do not want to lock: Laundry, Living Room and Bedrooms.

Dunny Lever

To use on doors that are non operational: Closets and Wardrobes.

Finishes guide

BLK	Black
BRN	Brown
BZ	Bronze
СР	Chrome Plate
EVB	Everbrass
GM	Gum Metal
GSP	Gold
LSC	Brushed Satin Chrome
MAG	Magnolia
MBK	Matt Black
PB	Polished Brass
PRM	Primrose
PSS	Polished Stainless Steel
SB	Satin Brass
SC	Satin Chrome
SIL	Silver
SP	Satin Chrome Pearl
SSS	Stainless Steel
STB	Stone Beige
WH	White
WHB	White Birch

Additional information




QUICK INSTALL

Quick and easy to install for your next DIY home project.



HIRE A LOCKIE

Professional installation required.
Visit our website to find a
Locksmith near you!
www.lockweb.com.au/en/where-to-buy





Contents

NERO® COLLECTION	
001 Double Cylinder Deadlatch	8
Symmetry® 7107 Double Cylinder Deadbolt	9
355 Deadlock	9
Nexion® Mechanical Entrance Lockset	10
100 Nightlatch	11
143 Entrance Handle	12
Paradigm® 005 Double Cylinder Deadbolt	13
Latching Paradigm® 005	13
Velocity® Large Rose Series Element Lever	14
Velocity® Small Rose Series Leversets	16
Symmetry® -Element™ Leverset	18
Cavity Sliding Door Lock	19
FP2 Flush Pull	

ENTRANCE SOLUTIONS


Velocity® Entrance Lockset	20
Nexion® Mechanical Entrance Lockset	21
Paradigm® 005 Double Cylinder Deadbolt	22
Latching Paradigm® 005	23
Symmetry Deadbolts	23
001 Double Cylinder Deadlatch	24
Deadlocks	24
Paradigm® Pull Handle Lockset	25
Entrance Handles	27

INTERIOR SOLUTIONS

Vivid® Collection Internal Door Leversets	28
Vivid® Collection Privacy Cavity Door Slider	29
Vivid® Collection Door Stops	29
Vivid® Collection Sliding Door Flush Pulls	30
Vivid® Cavity Sliding Door Edge Pulls	31
Vivid® Door Hinges	31
Velocity® Large Rose Series Element Lever	32
Velocity® Small Rose Series Leversets	34
Symmetry Door Handle Range	35

SLIDING DOOR SOLUTIONS

Outland Sliding Door Track	
Cavity Sliding Door Locks	3
Onyx Patio Sliding Door Lock	3
Hinged & Sliding Security Screen Door Locks	3
Hydraulic Screen Door Closer	4



Symmetry® 7107 Double Cylinder Deadbolt

Features

- Entry-level deadbolt offers standard security
- Suits left or right hand opening doors
- Solid brass bolt with 25mm projection
- Hardened insert in locking bolt
- Double cylinder configuration only available in matt black finish
- Suited to compliment Lockwood
 Symmetry knob and lever locksets

355-NMBK Interior View





7107MBKDPExterior View



7107MBKDP Interior View

001 Double Cylinder Deadlatch

Features

- Conforms to the security and durability requirements of Australian Standard AS4145.2-2008 | St7D8C6
- Cut-resistant Stainless Steel Bolt
- 11 concealed anchorage points and a door frame strengthener that combine to offer high security protection
- Hold back function that allows you to use the door in passage mode
- Patented LockAlert® and SafetyRelease™ functions
- Suitable for both INWARD opening timber and metal framed doors*.
- * 001-1K1 is for timber framed doors and 001-3K1 is for metal framed doors.



(0)

001-1K1MBK Interior View

Exterior View



001-3K1MBK Interior View



Exterior View

355 Deadlock

Features

- Lockable turn knob with inbuilt clutching device to resist wrench attack.
- Can be opened by key from outside and by turn knob from inside.
- Suitable door types include: single hinged door, single sliding door, pair timber hinged doors and pair timber sliding doors. Glazed doors require minimum side rail.
- Conforms to Australian Standard AS4145.2-2008 SL7D8C6.







Features

100 Nightlatch

Opened by key from outside and by turn knob inside

Bolt may be held back by turning knob in clockwise direction

Keying

- Supplied individually keyed with two keys per lock
- 78,000 key combinations
- Key blank KB401B5P

Restricted Special Keying

Lockwood locks can be keyed to a number of controlled and/or specially keyed systems. These range from legally protected keys to protect against unauthorised duplication, which can also include specially designed key systems such as master key systems, which allow for different levels of mechanical access control.

Please refer to Lockwood Keying Catalogue or contact your local sales office or customer service for specific information.







Interior View

Exterior View

Nexion® Mechanical Entrance Lockset

Features


- SafetyRelease™ automatically unlocks the inside handle upon entry to minimise the risk of being locked in
- LockAlert® indicator shows lock status at a glance
- Three modes of security: Secure, Safety and Passage mode provides excellent security without compromising convenience
- Designed to be keyed to builder's key systems as well as keyed alike to other Lockwood door locks
- Conforms to Australian Standard AS4145.2-2008 S_L7D8C5K6







11



Paradigm® 005 Double Cylinder Deadbolt

Features

- Simple to install, retrofits existing deadbolt door preparations
- SafetyRelease™ automatically unlocks internal turn knob upon key entry from outside
- LockAlert® indicator shows lock status at a glance. The lockset can operate in three modes: Secure Mode, Safety Mode and Passage Mode
- DualSelect® function turn the key for safety mode, turn the key further to select secure mode
- Conforms to the security and durability requirements of Australian Standard AS4145.2-2008 | SL8D8C6K5



005/B1MBKDP

Round Rose

Exterior View








005/B2MBKDPSquare Rose
Exterior View

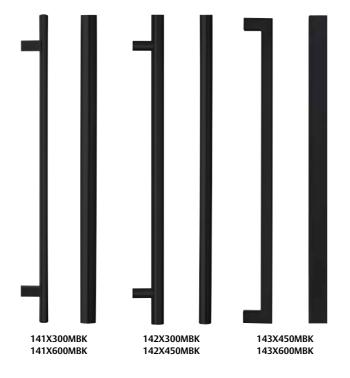
005/B2MBKDPSquare Rose
Interior View

Entrance Handles

Features

- Constructed of 304 grade stainless steel
- Suitable for use in both internal and external environments
- Disabled Accessible: AS1428.1 Compliant
- Supplied with spigots to suit 10-12mm thick glass doors as well as aluminium and timber doors up to 50mm thick





Latching Paradigm® 005

Features

- Three function modes provides perfect combination of convenience and security
- High security cut resistant stainless steel latch
- Safety Release™ automatically unlocks internal knob upon key entry from outside



005L/B1MBKDPRound Rose
Exterior View



005L/B1MBKDP Round Rose Interior View





NERO® COLLECTION INTERIOR







Velocity® Series Leversets

Features

- Velocity Large Rose Series is suitable for retrofit and common residential door preparations. The roses fit 50mm or 54mm diameter holes.
- Velocity Small Rose Series 55mm roses fit up to 45mm door preparations commonly used with mortice locks or latches.
- Velocity Small Rose Series is successfully tested up to 2 hours on fire door assemblies with the Australian Standard AS1905.1 2005 - Part 1: Fire Resistant Doorsets when used with Lockwood Synergy or Selector mortice locks
- Velocity Small Rose Series also includes range of escutcheons such as a AS1428.1 compliant turnknob, standard turnknob and privacy indicating emergency turn.

Large Rose Dimensions

63mm by 12.5mm - Round Rose 65mm by 12.5mm - Square Rose

Small Rose Dimensions

55mm by 12.5mm - Round Rose 58mm by 12.5mm - Square Rose

Simple twist and tighten fixing method with pre-assembled lever set allows for super easy and fast installation



Velocity® Large Rose Series Leversets

The Large Rose of 63mm is the ideal size for replacing existing handles, and covering paint lines on doors.



Round Rose Passage Set VEL1/L3MBK 63mm Round Rose



Round Rose Privacy Set VEL2/L3MBK 63mm Round Rose



Round Rose Dummy Handle VEL3/L3MBK 63mm Round Rose



Round Rose Passage Set VEL1/37MBK* 65mm Squre Rose



Round Rose Privacy Set

VEL2/37MBK*
65mm Square Rose



Square Rose Passage Set

VEL1/L3MBK + VES1-TRIMMBK
65mm Squre Rose



Square Rose Privacy Set

VEL2/L3MBK + VES2-TRIMMBK

65mm Square Rose

NOTE: Square trims sold separately (VES1-TRIMMBK and VES2-TRIMMBK).

*Available in display pack only



Velocity® Small Rose Series Leversets

The Small Rose is designed primarily for new installations and is available in Round Rose of 55mm or Square Rose of 58mm.



Round Rose Mortice Set VSR0/L3MBK 55mm Round Rose

Round Rose Passage Set VSR1/L3MBK

Round Rose Dummy Handle VSR3/L3MBK



Round Rose Privacy Set VSR2/L3MBK 55mm Round Rose



Round Rose Mortice Set VSR0/L8MBK 55mm Round Rose

Round Rose Passage Set VSR1/L8MBK

Round Rose Privacy Set VSR2/L8MBK



Round Rose Dummy Handle VSR3/L8MBK 55mm Round Rose





VSR1/L3MBK + VSS1-TRIMMBK 58mm Square Rose



Square Rose Privacy Set VSR2/L3MBK + VSS2-TRIMMBK 58mm Square Rose



Square Rose Passage Set VSR1/L8MBK + VSS1-TRIMMBK 58mm Square Rose







Square Rose Privacy Set VSR2/L8MBK + VSS2-TRIMMBK 58mm Square Rose



NOTE: Square trims sold separately (VSS1-TRIMMBK and VSS2-TRIMMBK).



Velocity® Small Rose Series Escutcheons



Euro Profile Cylinder Escutcheon VSR5/MBK 55mm Round Escutcheon



Oval Cylinder Escutcheon VSR6/MBK 55mm Round Escutcheon




Standard Turnknob VSR7/MBK 55mm Round Escutcheon



Privacy Indicating Emergency Turn VSR8/MBK 55mm Round Escutcheon




Disabled Accessible Turnknob VSR9/MBK 55mm Round Escutcheon



Square Rose Escutcheon Trim VSS6-TRIMMBK 58mm Square Escutcheon

Designed for semi-commercial and residential applications, this range can be used with commercial mortice locks in addition to having passage, privacy and dummy leversets.





Cavity Sliding Door Locks

Features

- Fitted flush against the panel of the sliding door for full recess into the door cavity
- Easily fitted into a standard 54mm door preparation with a 60mm backset
- Retractable Door Pull for ease of use



Privacy Set



7400MBKDP

Exterior View



7400MBKDP

Interior View



Exterior View

Entrance Set



Interior View



7450MBKDPExterior View

7450MBKDP Interior View

Symmetry® Element[™] Leverset

Features

- All products are tested in accordance with the security and durability requirements of the Australian Standards.
- Lockwood guarantees to replace Symmetry product if within five years from the proven date of purchase it tarnishes, discolours or corrodes when properly installed and subject to no more than fair wear and tear.
- The exclusive one cylinder assembly solution 'OneCyl®' has been designed for the entire Lockwood Symmetry Range, which grants the convenience of cylinder interchangeability.

Passage Set 7550MBK Privacy Set Dummy lever 7552MBK 7555MBK



FP2 Flush Pull

Features

- Fitted flush against the panel of the sliding door for full recess into the door cavity
- The internal edges of the flush pull handles are finished for comfort of use and to soften aesthetics.



19

ENTRANCE SOLUTIONS Compliments Lever 3 Element[™] in the Velocity Handle range. **QUICK INSTALL**



Nexion® Mechanical Entrance Lockset

Features

- SafetyRelease™ automatically unlocks the inside handle upon entry to minimise the risk of being locked in
- Lockout Release automatically unlocks the outside handle when the inside handle or snib is operated
- Factory set for left hand opening doors, easily changed for right hand opening doors.
- Can be keyed alike with other Lockwood door locks
- Conforms to Australian Standard AS4145.2-2008 S_L7D8C5K6

Finishes

SC | SP | CP

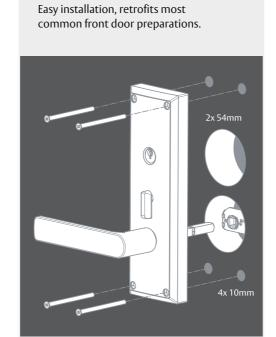


Velocity® Entrance Lockset


Features

- High security latch
- Box strike with concealed crossgrain door frame strengthening screw
- Installation template included
- Can be keyed alike to other Lockwood door locks
- Retrofittable
- Complement the Velocity Door Handle range





Lever Selection





Paradigm® 005 Double Cylinder Deadbolt

Features

- Three function modes with DualSelect® provides perfect combination of convenience and security
- High security cut resistant stainless steel bolt
- Safety Release™ automatically unlocks internal knob upon key entry from outside
- LockAlert® indicator shows lock status at a glance

Finishes

Round Rose

EVB | SP | CP | SSS | LSC | MBK

Square Rose

SP | CP | LSC | MBK



005/B1SSSDP Round Rose Exterior View



005/B1SSSDP Round Rose Interior View



005/B2LSCDP Square Rose Exterior View



005/B2LSCDP Square Rose Interior View

005L/B1SCDP Exterior View



005L/B1SCDP Round Rose Interior View

Latching Paradigm® 005

Features

- Three function modes provides perfect combination of convenience and security
- High security cut resistant stainless steel deadlatch
- Safety Release™ automatically unlocks internal knob upon key entry from outside

Finishes

SC | CP

* Nero Collection Latching Paradigm® 005 available in Matt black. Refer to page 13

Symmetry Deadbolts

Features

- Suits left or right hand opening doors
- Solid brass bolt with 25mm projection
- Hardened insert in locking bolt
- Available in a single or double cylinder configuration
- Key in Knob and Key in Lever locksets

Double Cylinder

EVB | PSS | SSS

PB | PSS | SC | SSS

* Nero Collection 7107 Double Cylinder Deadbolt available in Matt black. Refer to page 9.

- Entry-level deadbolt offers standard security

- Suited to compliment Lockwood

Finishes

Single Cylinder

Double Cylinder







7107PSS Interior View

Single Cylinder



7106PSS Exterior View



7106PSS Interior View

ENTRANCE SOLUTIONS



001 Double Cylinder Deadlatch

Features

- Conforms to the security and durability requirements of Australian Standard AS4145.2-2008 | SI7D8C6
- Cut-resistant Stainless Steel Bolt
- 11 concealed anchorage points and a door frame strengthener that combine to offer high security protection
- Hold back function that allows you to use the door in passage mode
- Patented LockAlert® and SafetyRelease™ functions

Finishes`

SP | CP | BRN | MBK*

* Nero Collection 001 Double Cylinder Deadlatch knob version available in Matt black. Refer to page 8.







001-1K1CPDP Interior View

001-1L1CPDP Interior View

Exterior View

Deadlocks

Features

- The 303 Single Cylinder Deadlock and 355 Double Cylinder Deadlock suits inward opening, and some sliding doors of 30-45mm thickness
- Both the 303 Single Cylinder Deadlock and 355 Double Cylinder Deadlock can be opened by key from outside and by turn knob from inside
- Suitable door types include: single hinged door, single sliding door, pair timber hinged doors and pair timber sliding doors. Glazed doors require minimum side rail.
- Conforms to Australian Standard AS4145.2-2008 SL7D8C6.

Finishes

303 Single Cylinder Deadlock

NSP

355 Double Cylinder Deadlock

EVB | BRN | CP | NSP | MBK

* Nero Collection 355 Double Cylinder Deadlock available in Matt black. Refer to page 9.



303 Single Cylinder Deadlock

303-NSPDP

Interior View



355-NSPDP Interior View

355 Double

Cylinder Deadlock



Exterior View

Paradigm® Pull Handle Lockset

Features

- Conforms to the security and durability requirements of Australian Standard AS4145.2-2008 | Standard AS4145.2-2008
- High security cut resistant Stainless Steel bolt/latch
- Door Magnets included to hold the door(s) in position when it is in passage mode (Deadbolt version only)
- Concealed screw fixings provide a neat and clean appearance

Finishes`

SSS



/iew

Interior
Double Cylinder
- Deadbolt

Interior Single Cylinder - Deadlatch

Exterior / Interior Dummy

Entrance Handles

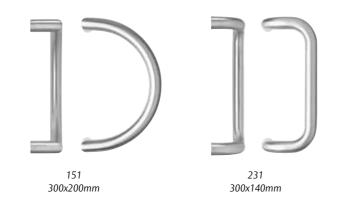
Features


- Handles available in different sizes
- Constructed of 304 grade stainless steel, Lockwood Entrance Handles are suitable for use in external environments
- Suitable for both residential and commercial markets

Finishes

SSS | MBK*

* Entrance handle series 141, 142, 143, 145 and 146 Styles are available in matt black and powder-coated finishes. Refer to page 11 for the selection.







^{*} Refer to page 23 for additional information on the Paradigm® Pull Handle Lockset

VIVID® COLLECTION INTERIOR The Vivid® Collection's three finishes - Satin Brass, Satin Bronze and Satin Gun Metal - are derived from a physical vapor deposition (PVD) surface treatment which offers a range of benefits,

including sustainability and durability.

With the peace of mind that PVD provides, and the variety of coloured finishes to match any home décor style, Vivid® is the complete solution for renovators and new home builders alike.

Vivid® Collection Privacy Cavity Door Slider

Features

- The bolt can be released as a door pull to pull your door away from the cavity. Simply press the bolt
- Fitted flush against the panel of the sliding door for full recess into the door cavity

Finishes

SB | GM | BZ



PRIVACY CAVITY DOOR SLIDER VIVCAV2/BZPVD



Vivid® Collection Internal **Door Leversets**

Features

- All fixings are concealed beneath a removable rose trim providing an aesthetically appealing installation.
- Lever range includes two AS1428.1 compliant levers
- The 54mm rose suits up to 45mm door preparations

Finishes

SB | GM | BZ



LEVER 1 - PASSAGE / DUMMY



LEVER 2 - PASSAGE / DUMMY



LEVER 4 - PASSAGE / DUMMY



Vivid® Collection Door Stops

Features

- Walls are protected from furniture impacts and doors can be held open at any desired position
- The black rubber buffer gives further protection for door finishes
- Both floor and wall mount options available

Finishes

SB | GM | BZ



HALF MOON DOOR STOP VIVA290/GMPVD



LONG CIGAR SHAPE DOOR STOP VIVA300/GMPVD





^{*} Nero Collection levers available in Matt black.



Vivid® Cavity Sliding Door Edge Pulls

Features

- Suited to numerous applications which require the door furniture to be flush with the edge of the door
- For any internal room where the door is fully pocketed into the wall cavity

Finishes

SB | GM | BZ



EDGE PULLS VIVEP2/BZPVD



Vivid® Collection Sliding Door Flush Pulls

Features

- Fitted flush against the panel of the sliding door for full recess into the door cavity
- The internal edges of the flush pull handles are finished for comfort of use and to soften aesthetics.

Finishes

SB | GM | BZ



150MM FLUSH PULLS
VIVFP2-150SBPVD



Vivid® Door Hinges

Features

- Suitable for regular internal doors, as they make it easier to remove the door from the frame for maintenance purposes
- Made from 304 stainless steel and have a typical metric pole pattern.

Finishes

SB | GM | BZ



LOOSE PIN HINGES
VIVLP/GMPVD



INTERIOR SOLUTIONS **QUICK INSTALL**



Velocity® Series Leversets

Features

- Velocity Large Rose Series is suitable for retrofit and common residential door preparations. The roses fit 50mm or 54mm diameter holes.
- Velocity Small Rose Series 55mm roses fit up to 45mm door preparations commonly used with mortice locks or latches.
- Velocity Small Rose Series is successfully tested up to 2 hours on fire door assemblies with the Australian Standard AS1905.1 2005 - Part 1: Fire Resistant Doorsets when used with Lockwood Synergy or Selector mortice locks
- such as a AS1428.1 compliant turnknob, standard turnknob and privacy indicating emergency turn.

Finishes

SC | CP | SP | MBK*

* Nero Collection levers available in Matt black. Refer to page 12 for selection.

63mm by 12.5mm - Round Rose **Large Rose Dimensions** 65mm by 12.5mm - Square Rose

55mm by 12.5mm - Round Rose **Small Rose Dimensions** 58mm by 12.5mm - Square Rose

Simple twist and tighten fixing method with pre-assembled lever set allows for super easy and fast installation

Velocity® Large Rose Series Leversets

The Large Rose of 63mm is the ideal size for replacing existing handles, and covering paint lines on doors.



VEL1/L1CP Summit® - L1 63mm Round Rose

VEL1/L4CP

Glide - L4

63mm Round Rose



VEL1/L2CP Spire® - L2 63mm Round Rose



VEL1/L3CP Element™ - L3 63mm Round Rose



VEL1/28CP Hakea® - 28 63mm Round Rose



VEL1/34CP Saltbush® - 34 63mm Round Rose



Velocity Small Rose Series also includes range of escutcheons



Velocity® Small Rose Series Leversets

The Small Rose is designed primarily for new installations and is available in Round Rose of 55mm or Square Rose of 58mm.



VSR1/L1CP Summit® - L1 55mm Round Rose



VSR1/L4CP Glide - L4 55mm Round Rose



VSR1/L2CP + VSS1-TRIMCP Spire® - L2





VSR1/L2CP Spire® - L2 55mm Round Rose



VSR1/L8CP Dianella™ - L8 55mm Round Rose



VSR1/L3CP + VSS1-TRIMCP Element™ - L3 58mm Square Rose



VSR1/L3CP Element™ - L3 55mm Round Rose



VSR1/L1CP + VSS1-TRIMCP Summit® - L1 58mm Square Rose



VSR1/L4CP + VSS1-TRIMCP Glide - L4 58mm Square Rose

NOTE: Square trims sold separately.

Symmetry Door Handle Range

Features

- Suitable for left or right handed doors
- Can be keyed alike to other Lockwood door locks
- Suited for use with Lockwood Symmetry Deadbolts
- Available in Passage, Privacy and Dummy versions

Finishes Knobsets* EVB | PB | PSS | SSS Finishes Leversets* CP | EVB | SC | PB

Symmetry Knobsets



7010PSS Manor Entrance Knobset



7020PSS Imperial Entrance Knobset



7012PSS Manor Privacy Knobset



7022PSS Imperial Privacy Knobset



7011PSS Manor Passage Knobset



7021PSS Imperial Passage Knobset

Symmetry Leversets



7540CP District Entrance Leverset



District Privacy Leverset



District Passage Leverset



7530CP Vicinity Entrance Leverset



7532CP Vicinity Privacy Leverset



7531CP Vicinity Passage Leverset



7550CP Element Entrance Leverset



7552CP Element Privacy Leverset



7551CP Element Passage Leverset

^{*} Products are available in different finishes. Visit lockweb.com.au for more information.



Outland Sliding Door Track

Features

- Easy to install, perfect for DIY installations
- High quality powder coat finish provides excellent durability
- Available in 2m and 3m track lengths
- Quiet operation with nylon bearing wheels

Finishes

MBK



OTL2000BLK 2m Track and Hardware Kit

OTL3000BLK 3m Track and Hardware Kit

Cavity Sliding Door Locks

Features

- Fitted flush against the panel of the sliding door for full recess into the door cavity
- Easily fitted into a standard 54mm door preparation with a 60mm backset
- Retractable door pull for ease of use
- Australian standards compliance AS4145.2-2008: Tested to exceed 30,000 turn cycles withstanding 3 kN of pull force

Finishes

SP | CP | MBK*

* Nero Collection Cavity Sliding Door Locks available in Matt black. Refer to page 17 for selection.



Privacy Set



7400SP Exterior View

7400SP Interior View

Passage Set



7450SP Exterior View

7450SP Interior View

Entrance Set



7444SP Exterior View

7444SP Interior View

Passage Latch Set





Onyx Patio Sliding Door Lock

Features

- Twin locking beaks for added security
- Door Close Detect button (DCD) anti slam feature protects locking beaks from accidental damage
- LockAlert® indicator shows lockset status at a glance
- DualSelect® enables two stage key locking
- Safety Release[™] function minimises the risk of being locked in
- Ergonomic sliding snib with intuitive downward motion to unlock

Finishes

BLK | SIL | SP | WH









D Inner Handle

Slim Inner Pull

Slim Outer Pull Universal Strike

Product Range: A wide selection of furniture options are available in the Onyx range to suit various sliding door applications. The range includes internal D handles and slim pulls and a variety of external furniture and strike options.

Hinged & Sliding Security Screen Door Locks

Features

- Designed to suit the standard 20mm hinged or sliding security door
- Both versions feature the unique DualSelect® functionality and are self-latching for improved home security
- Conforms to Australian Standard AS4145.2 2008, offering exceptional performance and reliability
- Lock from inside using snib
- Two keys available and can be keyed alike to other Lockwood door locks
- Suits left and right handed doors

Finishes

8653 Sliding Security Screen Door Lock

BLK | PRM | WH

8654 Hinged Security Door Lock

BLK | BRN | CP EVB | GSP | MAG PRM | SP | STB WH | WHB







The 8653 Sliding Security Door Lock includes a **LockAlert**® indicator which shows the lock's status at a glance.





INTERIOR SOLUTIONS

Hydraulic Screen Door Closer

Features

- Spring loaded piston in hydraulic unit for smooth closing
- Heavy duty, suits heavier screen doors, without being too strong for lighter doors
- Very high level of adjustability
- Closing speed easily hand adjustable, spinning entire cylinder
- Door hold-open feature
- Surface mounting
- Automatic latch operation

Finishes

BLK | SIL | WH



NOTE: Length of closer is different to pneumatic closers; if replacing an older pneumatic closer, holes from original brackets will be in different locations.



ASSA ABLOY

Lockwood is the leading brand in the Australian locking industry. With an established reputation for high quality products, this iconic brand provides a wide range of locking solutions to residential housing, commercial, semicommercial, building and industrial application markets. Lockwood is supported by an extensive distribution and after-sales support network. Our customers include retailers, architects, trade and industrial personnel, locksmiths and security dealers.



The Lockwood 25 Year Mechanical Warranty

Our belief that we manufacture the finest premium products available in today's market place is backed by the Lockwood 25 Year Mechanical Warranty, ensuring that Lockwood continues to keep Australians safe by delivering security and peace of mind.

For warranty terms and conditions, please visit www.lockweb.com.au or call 1300WARRANTY

ASSA ABLOY Group is the global leader in access solutions. Every day, we help billions of people experience a more open world.

ASSA ABLOY Opening Solutions leads the development within door openings and products for access solutions in homes, businesses and institutions. Our offering includes doors, door and window hardware, mechanical and smart locks, access control and service.

Disclaimer: Whilst every effort has been made to ensure that the information (including product images and drawings) contained in this brochure is accurate at the time of publication, ASSA ABLOY Australia Pty Limited ("ASSA ABLOY") recommends that you consult ASSA ABLOY or its agents prior to placing an order to ascertain current information on specific products, as ASSA ABLOY reserves the right to make changes without notice. ASSA ABLOY will not be liable for any injury, loss or damage whatsoever, arising from any errors or omissions in the information contained in the brochure or arising from the use or application of the information contained herein. © 2022 copyright by ASSA ABLOY All rights reserved.

41

ASSA ABLOY Australia Pty Ltd ABN 90 086 451 907 ©2022_06 _AAA-CAT-041







ASSA ABLOY Opening Solutions Australia (Head Office)

235 Huntingdale Road Oakleigh, Victoria, 3166 Australia

For customer feedback: 1300 LOCK UP (1300 562 587) customerservice.au@assaabloy.com

lockweb.com.au