

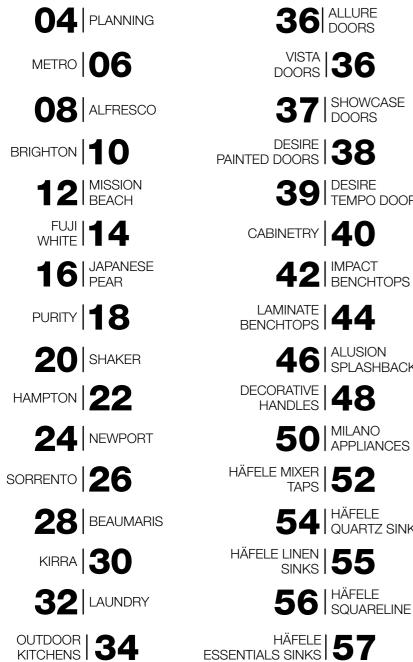


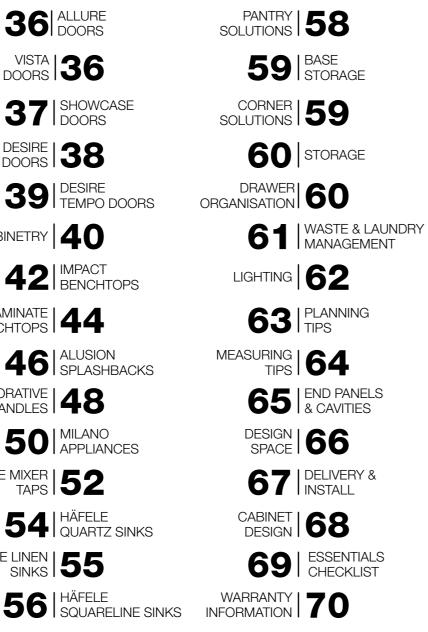




KITCHEN RANGE CATALOGUE

CONTENTS





IT'S YOUR DECISION

The very best kitchen solutions from around the world have been brought together to create a stunning range of modular kitchens, all available to order today.

Durability is key across the entire Principal range with doors and drawer fronts in quality laminate, UV lacquer, acrylic, 2 pack painted finishes, special order personal colours, cabinets made in Australia, soft close drawers and Italian soft close hinges. The care and attention to detail we put into every kitchen makes a world of difference.

THE PRINCIPAL QUALITY

Every detail of the kitchen you're about to discover has Our in store designers are on hand to help you select the been designed around the very best in contemporary right kitchen for your home and your lifestyle. And they living. With clever storage solutions, the latest finishes know every detail of the kitchens inside and out, to give and special touches to make your kitchen distinctly your you the right advice first time, every time. own, Principal helps set a new standard in kitchen design trends. Discover durable and stylish benchtops and finish Subject to availability, your kitchen will usually be ready to your room with sinks and tapware. From traditional looks to ultra cool and contemporary, there really is something to deliver in as little as 14 days. inspire everyone in a Principal kitchen.

Installing your Principal kitchen couldn't be easier with all assembly hardware included in our cabinet packs such as hinges, soft close runners, screws and cabinet feet. No separate purchases of this hardware or fasteners are required.

FINEST QUALITY FINISHES

Our kitchens are finished with the finest quality doors and drawer fronts in Melamine, UV, acrylic and 2 pack painted THE ENVIRONMENT finishes, Italian soft close hinges, soft close drawer runners Principal kitchens are committed to the environment and and hardware from Häfele and Kesseböhmer. For the reducing the impact we're all having on the world's natural ultimate peace of mind, all of these components come resources. With that in mind, we created a very high set of with a 10 year guarantee. environmental standards for our kitchens.

PREMIUM 18MM DOORS

Quality and durability is key. Substantial 18mm doors on all our kitchens provide that premium feel and reduce the risk of bowing.





WITH YOU ALL THE WAY

AVAILABLE TO ORDER AND READY WHEN YOU ARE

OUR WARRANTY - BUILT FOR LIFE

Your kitchen is the heart to the home. So it's great to know your Principal kitchen is backed by a 10 year guarantee. All cabinetry features solid backs, moisture resistant E1 Australian particle board, quality polymer edging on all exposed edges of the cabinetry and multiple support rails to take substantial weight. Which means you can be sure your kitchen will withstand the realities of modern life.

- > All cabinetry and doors are made using board supplied from controlled sources.
- > We use E1 (low formaldehyde emitting) rated timber board and panels in the manufacturing of all cabinets, doors and laminate benchtops.

PLANNING

ARE YOU READY TO PLAN YOUR NEW KITCHEN?

Visit principalkitchens.com.au today for a link to the Principal 3D planner to start designing. Measure your space and plan your new kitchen using our online kitchen designer. Create your room, choose kitchen style, drop and drag kitchen elements - once its complete, you can share your design with friends or print it out as a shopping list to take into your local store to order.



A new kitchen doesn't have to be hard work, this helpful planning guide is full of tips and advice to help you create your dream kitchen. First up, you need to think about the basics. What do you need from your kitchen? This is probably the most important question, because apart from looking great it really needs to function well.

THINK ABOUT THESE THINGS AND MAKE A LIST:

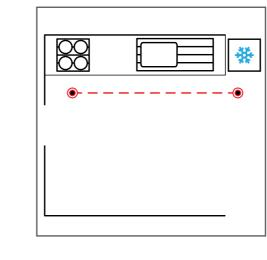
- How will your family use it? >
- Do you need more storage than you have now? > Do you need more drawers or places to store > pots and pans?
- Will you need space for a dishwasher? >
- > Is a pantry an option?



THE WORKING TRIANGLE:

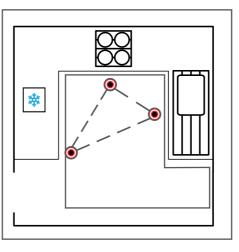
Consider the natural flow between work zones in the kitchen. This work path is often referred to as the 'working triangle'. The working triangle illustrates the path between the most frequently used work areas, such as the fridge, sink and cooking appliances. Reducing the size of the working triangle will save you time and effort in your new kitchen. Using these four common kitchen layouts

(Straight line, L-shape, U-shape and Galley), and referring to the working triangle, select the design most suited to your new kitchen.



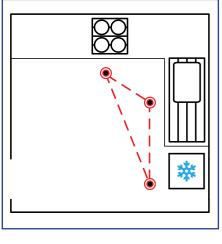
STRAIGHT LINE KITCHEN

This layout is best when the space available for your new kitchen is limited. There is no working triangle shown because the workflow is based on a straight line.



U-SHAPED KITCHEN

If you have a large room, and want the most efficient working triangle, then the U-shaped kitchen is ideal. It is also perfect for the demands of a family, offering maximum storage space with many wall cabinet options.

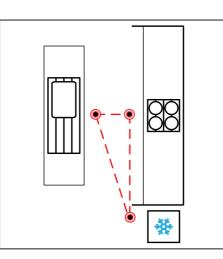


Fridge 88 = Cooktop = Sink

L-SHAPED KITCHEN

One of the most common layouts is the L-shaped kitchen, ideal for homes incorporating a small table for dining in the kitchen space.





GALLEY KITCHEN

This layout is featured in many homes, as it provides two opposing working and storage areas. Add a couple of bar stools to the island unit and this becomes a great kitchen for entertaining. Ideal for open plan living.


















METRO WHITE MATT, PREMIUM MELAMINE

METRO

Classic, timeless and clean lines. Metro white doors work perfectly in any kitchen. This sleek, straight line design is perfect for a studio space. The clean, simple lines hide a myriad of features like plate drawers with a smooth soft close motion. All at a price that will amaze you.











ALFRESCO WOODGRAIN MATT PREMIUM MELAMINE


ALFRESCO

Alfresco provides a modern fine grain timber look. This impressive galley style design with a contemporary colour scheme and bold accents is a classic example of a kitchen you would normally find in a designer apartment or home all with a smooth soft close action.

8 | Principal Kitchens











BRIGHTON LIGHT GREY GLOSS, UV LACQUER

BRIGHTON

Featuring UV lacquer with an ultra high gloss finish for high impact. Brighton is eye catching and stylish in neutral grey and has a matching colour polymer edge on the doors and drawer fronts.


















Brighten up your kitchen with Mission Beach white gloss doors and drawers. Great for rooms needing protection against light due to the UV lacquer finish.







| l | | | | |
|---|------|------|------|--|
| | | | | |

FUJI WHITE WHITE GLOSS ACRYLIC


FUJI WHITE

A stunning collection of ultra modern doors with a high gloss acrylic white finish and a stunning 3D glass effect edge - producing deceptively real glazed appearance. Pictured here in a galley design, the practical layout makes modern living easy and elegant.


14 | Principal Kitchens













WOODGRAIN GLOSS UV LACQUER

JAPANESE PEAR

Featuring a luxurious 3D edge, the high gloss UV lacquer doors offer an exceptionally modern glass effect and deceptively real glazed appearance. The galley styled L-shaped layout, pictured here, maximises the available wall space whilst allowing plenty of room for entertaining friends and family.







A simple, yet sleek and modern high gloss white kitchen. The integrated J-pull handle routed into the door creates a sophisticated designer look and avoids







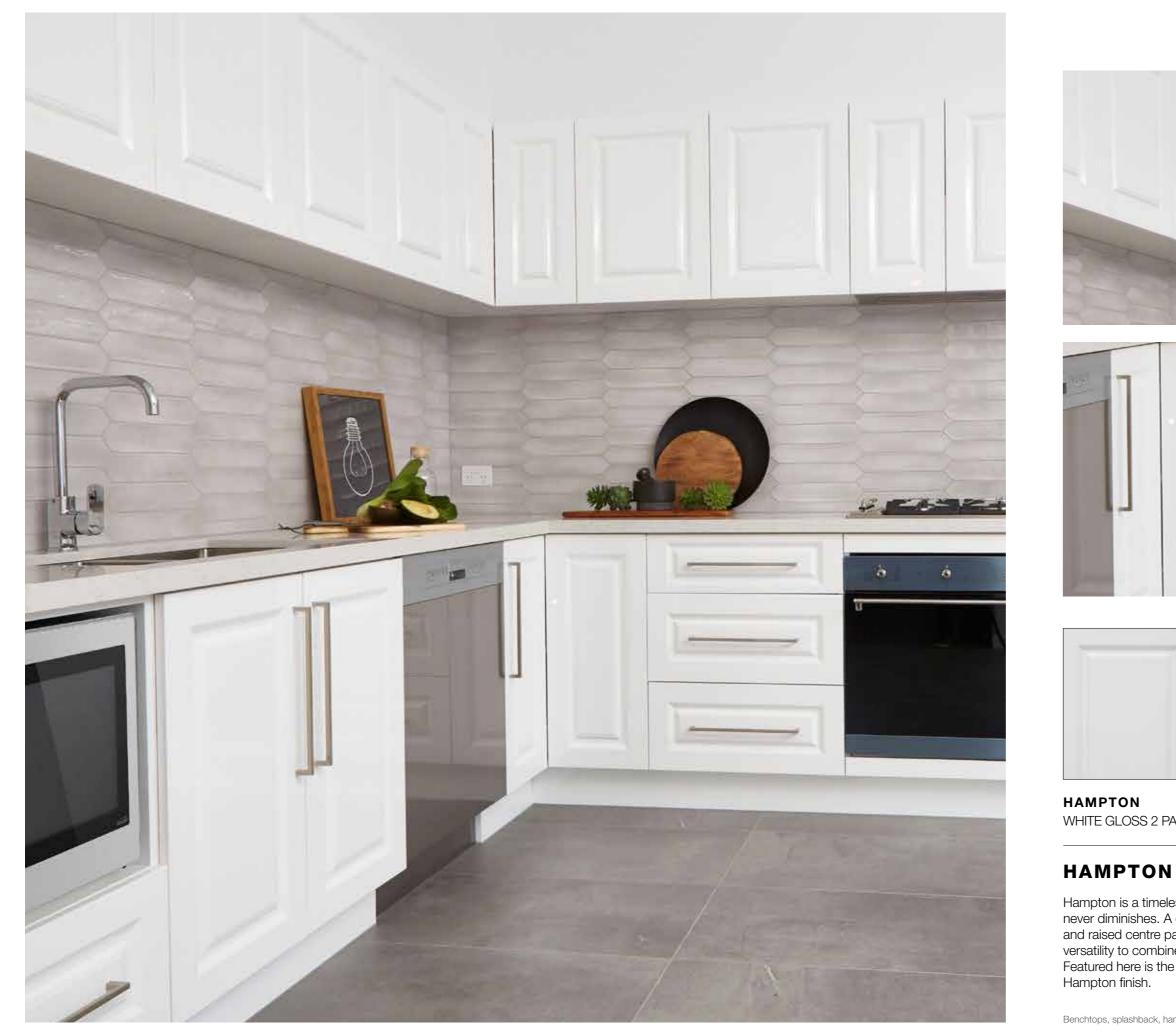
SHAKER WHITE SATIN 2 PACK PAINT

SHAKER

Shaker's crisp white colour and satin texture combination creates a simple kitchen of striking contrasts.

Drawing its inspiration from the classic European Shaker door, is instantly appealing and works equally well in a small space as it does in a larger one.














WHITE GLOSS 2 PACK PAINT

Hampton is a timeless kitchen style and is immediately obvious why its appeal never diminishes. A classically styled white gloss finish with French cut detail and raised centre panel commands attention, whilst providing warmth and versatility to combine with a multitude of benchtop and splashback decors. Featured here is the Showcase glass door, a perfect match to the









NEWPORT WHITE GLOSS 2 PACK PAINT

NEWPORT

Create the ultimate in crisp, sleek minimalist design with timeless gloss white Newport. The cool gloss finish of this sleek, modern kitchen creates immediate impact in your home.











SORRENTO DARK GREY GLOSS UV LACQUER

SORRENTO

Effortlessly eye catching, the high gloss finish of this sleek, modern kitchen creates immediate impact in your home. Features UV lacquered door with colour matched edging.
















BEAUMARIS GREY METALLIC GLOSS ACRYLIC

BEAUMARIS

Chic in metallic grey, this kitchen has an ultra high gloss finish with an illuminating glass effect.

28 | Principal Kitchens














WHITE SATIN 2 PACK PAINT

Made and crafted in Italy, the Kirra style provides a modern satin white finish and seamless 2 pack painted door.











Design a laundry that looks great and functions well. Create a place for everything and showcase your interior style with complimentary finishes. Clever storage options, designer cabinetry and finishing touches are the ingredients of good design. The Principal Functional Laundry range has everything you're looking for and more.







OUTDOOR KITCHENS

make it happen.

Take advantage of the many options including a beverage fridge and a variety of cabinet configurations, we make sure you can have all the creature comforts brought out doors with you.

Designed and manufactured from hard wearing materials that are water resistant ensure your Outdoor Kitchen will still be looking good even after many years of cooking and entertaining.

Featuring Australian made cabinets, premium Häfele hardware and Australian manufactured 12mm compact laminate benchtops and doors, the range is durable, antibacterial, water resistant and hard wearing.

With two door colours and four Benchtop colours to choose from, your Outdoor Kitchen can make a statement or sit unassumingly within your Outdoor area.

ready for it all.






Whether you're looking for a holiday getaway in your backyard or an entertainer's dream area, the new Outdoor Kitchen range from Principal will

From morning to night, a family dinner or large gathering, the Outdoor kitchen is

GLASS DOOR RANGE







ALLURE FROSTED GLASS ALUMINIUM FRAME

ALLURE

This modern design features frosted toughened glass and aluminium frame shown here with Mission Beach doors and drawers. Add in cabinetry lighting to complete the look.



VISTA WHITE SATIN, CLEAR GLASS 2 PACK PAINT

VISTA

The Vista Single pane glass door is a timeless kitchen style and is immediately obvious why its appeal never diminishes. A classically styled white satin finish suits the Kirra & Shaker door finish.









DESIRE PAINTED DOOR RANGE

The Desire painted door range has been developed to bring you unlimited options when designing your kitchen. You can choose from 4 unique door designs, unlimited colour options from the Dulux and Wattyl colour palettes and two finishes.

We make sure our doors are easily installed while maintaining an aesthetic of perfection. We also guarantee all doors with a 10 year warranty and are confident in the quality of our products but we advise you clean your doors with care.

When cleaning your doors we suggest you use a good microfibre cloth to avoid scratching or damaging the surface. If the marks or stains are especially stubborn you can use a mild detergent and warm water on the microfibre cloth too.


DESIRE TEMPO DOORS

A seductive variety of timeless neutral colours and decorative finishes are offered in the MELAMINE doors & panels range.

with high-traffic areas.

RAVINE range showcases the best natural touch timber surface lightly coloured with warm and inviting shades.

WOODMATT finish has a fine textured surface that offers good durability while retaining a high degree of decorative clarity.



BLACK VENETTE

BLACK WOODMATT



NATURAL OAK RAVINE

PRIME OAK WOODMATT





- **VENETTE** range offers an exclusive, pure matt finish with a fingerprint resistant technology, perfect for households





CINDER VENETTE





TASMANIAN OAK WOODMATT

CABINETRY

Our Principal cabinetry range has a huge number of options from base, tall wall, short wall, oven, microwave, pantry, drawer as well as corner options. All our cabinets are made in Australia from E1 moisture resistant particle board.



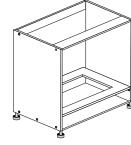
BASE CABINET

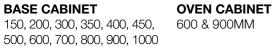
LEMANS CABINET

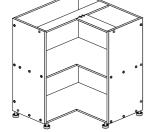
СОМВО

1100MM

MM







CORNER CABINET 900 x 900MM

CABINET WITH 2

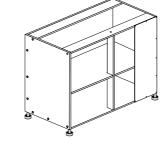
3 DRAWER OVEN

TOWER

600MM

DRAWER

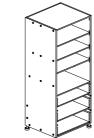
900MM



BLIND CNR CABINET 1100MM

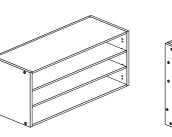
CABINET WITH 3 DRAWER 600, 800 & 900MM

DOUBLE OVEN TOWER 600MM, WITH 2 DRAWERS



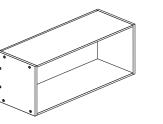
3 DRAWER

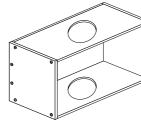
* All drawers are soft close as standard Installed height of base cabinets 860mm Installed height of tall cabinets 2204mm



SHORT WALL CABINET 150, 200, 300, 350, 400, 450, 500, 600, 700, 800 & 900MM

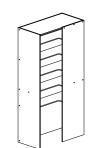
TALL WALL CABINET 150, 200, 300, 350, 400, 450, 500, 600, 700, 800 & 900MM






OVER FRIDGE CABINET 800, 900 & 1000MM

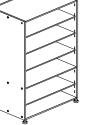
RANGEHOOD CABINET 600 & 900MM



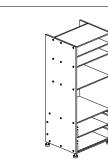
BLIND CORNER PANTRY 1100MM, 2204MM HIGH







PANTRY CABINET 300, 400, 450, 600, 800 & 900MM

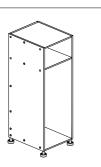


CABINET WITH 1

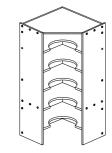
DRAWER

600MM

2 DRAWER OVEN TOWER 600MM, WITH MICROWAVE OPENING

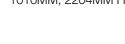


PULL OUT PANTRY 300MM MECHANISM SOLD SEPARATELY



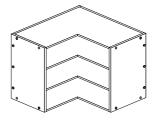
CORNER PANTRY 1010MM, 2204MM HIGH



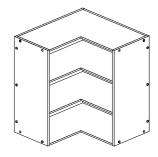




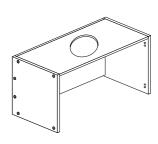




SHORT CORNER WALL CABINET 600 x 600MM



TALL CORNER WALL CABINET 600 x 600MM



INTEGRATED RANGEHOOD 600 & 900MM



SHORT FREE FLAP CABINET 800 & 900MM



MIRORSTONE® BENCHTOPS

Mirostone[®] is a range of 20mm durable solid surface benchtops that have all the beauty and feel of natural stone combined with exceptional practicality.

Mirostone[®] is the perfect surface for domestic kitchens, but is equally at home in the bathroom or bedroom.

Mirostone[®] can be safely installed in your home using standard woodworking tools so therefore successfully avoids all the time consuming delays and inconvenience of other surfaces.

Mirostone[®] is a modified acrylic meaning unlike stone composites and other surfaces in the market, it can be repaired and renewed with ease.

MIRORSTONE® STANDARD




CAPRI STANDARD BENCHTOP



ASPEN WHITEICONIC SANDSTANDARD BENCHTOPSTANDARD BENCHTOP

PREMIUM BENCHTOP



ALPINE STANDARD BENCHTOP

rent rent


ALLE LILLE



ASH FALL STANDARD BENCHTOP



WARM GREY PREMIUM BENCHTOP



BIANCO MARBLE PREMIUM BENCHTOP



DUROPAL® QUADRA

Duropal® Quadra 38mm laminate benchtops are made in Germany with uncompromising quality and sustainably sourced materials and can be used wherever very high demands are made on surface resistance and durability. Thanks to their hygienic advantages, the classic areas of application in kitchens and bathrooms are the perfect fit.



PALE LANCELOT FINE GRAIN BENCHTOP

INDIA WHITE

SAND PEARL BENCHTOP









ICY WHITE XTREME MATT BENCHTOP VOLCANO BLACK XTREME MATT BENCHTOP









QUARTZ STONE VOLCANO BENCHTOP



BLACK BRAZIL VOLCANO BENCHTOP



OILED OAK NATURAL OAK BENCHTOP

polytec

LAMINATE BENCHTOPS

Laminate benchtops are designed for applications such as kitchen benchtops, counter tops, bathroom vanities and laundry benchtops where a durable decorative surface is required.

Our laminate benchtop range is:

- Tough and durable
- Resistant to cracking and chipping
- Moisture resistant E0 (lightweight) LDF substrate •
- Available in 21mm, 33mm and 40mm •
- Available in Gloss, Matt, Smooth and Matera finishes ٠
- Available in a maximum of 3650 lengths x 1200 widths ٠
- Made in Australia •
- Many more colours and finishes available

MATERA RANGE



ATHENA STONE MATERA



GREY CEMENT MATERA



TUNISIA STONE MATERA



NAVONA

STONE

MATERA

WHITE CEMENT MATERA





PORTLAND STONE MATERA



MATERA



DARK CEMENT MATERA



MARBLE MATERA



DESIDERIA



BOTANIC MATT FINISH







OASIS MATT FINISH

OCHRE FIGURED WOOD

MATT FINISH

NOTAIO

WALNUT

WOODMATT FINISH

FLORENTINE WALNUT WOODMATT FINISH

PALLIDO MATT FINISH



NERO GRANITE MATT FINISH

PORTOFINO

SMOOTH FINISH

STONE





PRIME OAK WOODMATT FINISH

TASMANIAN OAK WOODMATT FINISH



ALICANTE STONE SMOOTH FINISH

ADRIATIC SMOOTH FINISH

ANTICO OAK WOODMATT FINISH





CALACUTTA















BLACK WOODMATT / MATT FINISH



CHARCOAL

FABRINI

MATT FINISH

WOODMATT FINISH













FORAGE HABITAT MATT FINISH



CLASSIC WHITE GLOSS / MATT FINISH



NATURAL OAK MATT FINISH







PEARL FABRINI MATT FINISH



GLOSS / MATT FINISH



MARMO DI TORRE SMOOTH FINISH



ONYX FIGURED WOOD WOODMATT FINISH



PRIVINCIAL LIME STONE MATT FINISH



TEMPLE STONE MATT FINISH

ALUSION SPLASHBACKS

HXFELE HOME

NANO FLASH

DARK GREY

SILVER MATT

SILVER GLOSS

Aluminum composite splashbacks, a sleek and modern alternative to glass, acrylic and tiled splashbacks, Alusion is a versatile choice for those looking for an affordable yet durable kitchen splashback material. Its perfectly smooth surface in high gloss or matt finish and modern colour selection will make your kitchen stand out from the rest!



SUNSET ILLUSION

GLOSS

DARK GREY

PEARL WHITE


GLOSS

MATT

SPECTRA COPPER GLOSS



CHAMPAGNE SILVER MATT



PEARL BLACK GLOSS



NANO CHAMPAGNE SILVER GLOSS



SPECTRA PURPLE

GLOSS

FLASH SILVER MATT



FLASH GREEN MATT



METALLIC BLUE MATT SPECTRA COPPER GLOSS CHAMPAGNE MATT



NANO WHITE

SILVER GLOSS



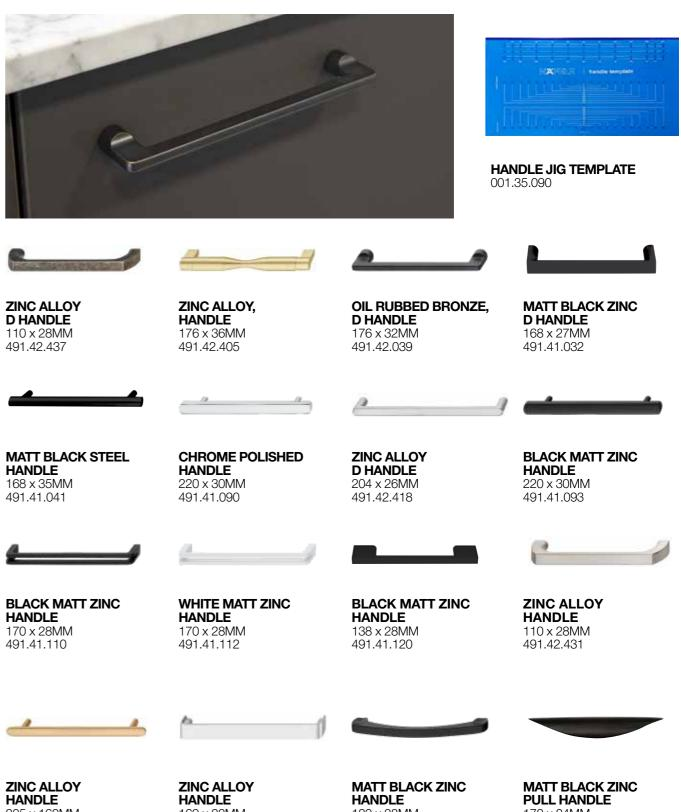




DECORATIVE HANDLES

HXFELE HOME

DECORATIVE HANDLES









HANDLE 205 x 160MM 491.42.028

169 x 22MM 491.41.427

| | | <u>n n</u> | |
|---|--|---|--|
| MATT CHROME PLATED T-BAR HANDLE 135 x 35MM 491.41.906 | MATT STAINLESS STEEL D HANDLE 170 x 35MM 491.41.056 | STAINLESS STEEL D HANDLE 136 x 27MM 491.41.757 | MATT PLATED CHROME D HANDLE 128 x 25MM 491.42.054 |
| | | | |
| MATT PLATED CHROME D HANDLE 138 x 28MM 491.42.004 | MATT CHROME D HANDLE 106 x 35MM 491.06.215 | STAINLESS STEEL D HANDLE 172 x 25MM 491.42.207 | NICKEL MATT BOW HANDLE 148 x 30MM 491.42.359 |
| | | | |
| MATT PLATED CHROME BOW HANDLE 112 x 24MM 491.41.954 | MATT PLATED CHROME PULL HANDLE 172 x 24MM 491.61.026 | ANTIQUE IRON D HANDLE 136 x 33MM 491.41.504 | ZINC ALLOY, FURNITURE KNOBS 31 x 20MM 491.42.002 |



ANTIQUE IRON KNOB 34 x 25MM 491.51.260



ANTIQUE IRON KNOB 70 x 37MM 491.51.320

POLISHED CHROME KNOB 20 x 25MM 491.51.380

ZINC ALLOY KNOB 31 x 20MM 491.42.003



HAFELEHOME

180 x 28MM 491.41.136

172 x 24MM 491.41.140

APPLIANCES



5 FUNCTION OVEN 60CM MECHANICAL TIMER 538.01.151



4 BURNER GAS COOKTOP 60CM ENAMEL TRIVET 538.01.871



5 FUNCTION OVEN 60CM **DIGITAL CLOCK & TIMER** 538.01.161



4 BURNER GAS COOKTOP 60CM CAST IRON TRIVET 538.01.881



milano


9 FUNCTION OVEN 60CM **DIGITAL CLOCK & TIMER** 538.01.171



5 BURNER GAS COOKTOP 90CM CAST IRON TRIVET 538.01.893



INDUCTION COOKTOP 60CM **TOUCH CONTROL** 538.01.921



CERAMIC COOKTOP 60CM TOUCH CONTROL 538.01.911



CERAMIC COOKTOP 90CM TOUCH CONTROL 538.01.933

All Milano by Häfele appliances come with a 2 year manufacturers warranty from date of purchase. To extend your warranty by an additional year free of charge, visit milanobyhafele.com.au and register your appliance within 90 days from date of purchase. If you do not register, your warranty will be the standard 2 year manufacturers warranty.

Visit milanobyhafele.com.au for more information.

APPLIANCES



SLIDE-OUT RANGEHOOD 60CM 539.80.351

TAPERED CANOPY RANGEHOOD 60CM 539.80.361





BUILT-IN RANGEHOOD 90CM 538.80.073

4 BURNER GAS ON GLASS COOKTOP 60CM 538.01.651



FREESTANDING DISHWASHER 60CM 539.20.161



BUILT-IN MICROWAVE 60CM 538.31.370

visit milanobyhafele.com.au and register your appliance within 90 days from date of purchase. If you do not register, your warranty will be the standard 2 year manufacturers warranty.









TAPERED CANOPY RANGEHOOD 90CM 539.80.362

BUILT-IN RANGEHOOD 60CM 538.80.071





5 BURNER GAS ON GLASS COOKTOP 90CM 538.01.673



9 FUNCTION **BUILT-IN OVEN** 90CM 538.01.183

All Milano by Häfele appliances come with a 2 year manufacturers warranty from date of purchase. To extend your warranty by an additional year free of charge,

MIXER TAPS



MIXER TAP POLISHED CHROME 566.68.250



MIXER TAP STAINLESS STEEL 569.41.030



MIXER TAP STAINLESS STEEL 566.68.080



MIXER TAP GUN METAL PVD BRUSHED STAINLESS STEEL 566.69.340



HAFELEHOME

MIXER TAP STAINLESS STEEL 566.68.090




MIXER TAPMIXER TAPBLACK PVD BRUSHEDGOLD PVDSTAINLESS STEELSTAINLESS566.68.340566.68.840

MIXER TAP

566.68.270

POLISHED CHROME

MIXER TAP GOLD PVD BRUSHED STAINLESS STEEL



MIXER TAPS



MIXER TAP POLISHED CHROME 566.58.200



MIXER TAP POLISHED CHROME 569.40.210



MIXER TAP POLISHED CHROME 569.40.220

MIXER TAP POLISHED CHROME 569.41.250



MIXER TAP MATT BLACK FLAT 566.68.321



MIXER TAP POLISHED CHROME GOOSENECK 566.58.220







MIXER TAP MATT BLACK / CHROME 566.68.301



MIXER TAP MATT BLACK 569.41.310



MIXER TAP BLACK PVD BRUSHED / POLISHED CHROME 566.69.351



MIXER TAP POLISHED CHROME 569.40.200



MIXER TAP MATT BLACK 566.68.311



MIXER TAP BLACK PVD / BRUSHED STAINLESS STEEL 566.68.360

QUARTZ COMPOSITE SINKS

1 ©

SINGLE BOWL SINK WITH DRAINER ONYX 570.97.200

0











SINGLE BOWL LAUNDRY SINK WHITE 570.30.770



WITH DRAINER ONYX 570.97.210

SINGLE BOWL SINK

0

1 & 3/4 BOWL SINK

WITH DRAINER

WHITE

0

ONYX

570.30.260



SINGLE BOWL LAUNDRY SINK ONYX 570.30.270



SINGLE BOWL SINK WITH DRAINER WHITE 570.97.700



DOUBLE BOWL SINK WHITE 570.97.730



HAFELE HOME

WITH DRAINER ONYX 570.97.220



1 & 1/4 BOWL SINK WITH DRAINER WHITE 570.97.710



SINGLE BOWL SINK WHITE 570.30.760



SINGLE BOWL SINK STAINLESS STEEL 567.33.606

LINEN TEXTURED SINKS



LAUNDRY SINK STAINLESS STEEL 567.33.616



DRAINER TRAY STAINLESS STEEL 567.34.974

COLANDER STAINLESS STEEL 567.34.952





1 & 3/4 BOWL SINK GUN METAL 567.33.666

DOUBLE BOWL SINK GUN METAL 567.33.676







1 & 3/4 BOWL SINK STAINLESS STEEL 567.33.626



DOUBLE BOWL SINK STAINLESS STEEL 567.33.636



SINGLE BOWL SINK GUN METAL 567.33.646



DRAINER TRAY GUN METAL 567.34.975



LAUNDRY SINK GUN METAL 567.33.656



COLANDER GUN METAL 567.34.953



SQUARELINE SINKS



SINGLE BOWL SINK 567.33.306



1 & 3/4 BOWL SINK 567.33.326



DOUBLE BOWL SINK 567.33.336



LAUNDRY BOWL SINK

567.33.316



WIRE BASKET 567.34.910



0

SINGLE BOWL SINK

WITH DRAINER

DRAINER TRAY

567.34.971

567.33.346

CHOPPING BOARD 567.34.930

6

R/H DRAINER

567.31.201



HAFELEHOME

1 & 3/4 BOWL SINK WITH DRAINER 567.33.356



DOUBLE BOWL SINK 567.33.366



COLANDER 567.34.951









SINGLE BOWL SINK WITH DRAINER RIGHT HAND 567.01.024 LEFT HAND

1 & 3/4 BOWL SINK WITH DRAINER RIGHT HAND 567.30.110 567.01.025 LEFT HAND 567.30.010 LEFT HAND



UNDERMOUNT

567.33.116

1 & 3/4 BOWL SINK



UNDERMOUNT DOUBLE BOWL SINK 567.33.106



BYPASS KIT 567.34.980







SQUARELINE PLUS SINKS

SINGLE BOWL SINK L/H DRAINER 567.31.202



1 & 3/4 BOWL SINK L/H DRAINER 567.31.222



DOUBLE BOWL SINK



LAUNDRY BOWL SINK 567.33.260



SINGLE BOWL SINK

SINGLE BOWL SINK 567.33.200



1 & 3/4 BOWL SINK **R/H DRAINER** 567.31.221



567.33.250





DOUBLE BOWL SINK WITH DRAINER RIGHT HAND 567.30.100 567.30.000



UNDERMOUNT SINGLE BOWL SINK 567.33.130



LAUNDRY TUB 567.30.120



1 & 3/4 BOWL SINK ACCESSORY PACK 567.34.901



ROUND BOWL SINK 567.56.000



DRAINER TRAY 567.34.973

PANTRY SOLUTIONS

HAFELEHOME

The Principal Range utilises Kesseböhmer by Häfele to add functionality to your kitchen. Manufactured in Germany, Kesseböhmer by Häfele accessories are the perfect combination of style and practicality.



KESSEBÖHMER DISPENSA CHROME ARENA STYLE 546.51.321



KESSEBÖHMER CONVOY CENTRO GLASS ARENA VARIO 545.81.683



ANTHRACITE ARENA STYLE



CHROME ARENA STYLE



KESSEBÖHMER CONVOY LAVIDO GLASS ARENA VARIO 549.62.516 ANTHRACITE ARENA STYLE 549.63.916

BASE STORAGE



KESSEBÖHMER NO15 ARENA STYLE 2 TIER PULLOUT 549.24.320

KESSEBÖHMER NO15 ARENA STYLE TOWEL RAIL PULLOUT 549.24.333



KESSEBÖHMER DISPENSA JUNIOR III ARENA STYLE 545.11.614

HÄFELE 150MM SMALL & LARGE WIRE PULLOUT

WIRE BASKETS





KESSEBÖHMER CLEANING AGENT PULLOUT WHITE PLASTIC 549.24.912

KESSEBÖHMER COOKING AGENT PULLOUT SILVER PLASTIC 549.24.972

CORNER SOLUTIONS





KESSEBÖHMER LE MANS II CORNER UNIT. ARENA STYLE RH 541.32.620

LE MANS II CORNER UNIT. ANTH / ARENA RH 541.31.870 RH ARENA STYLE LH 541.32.621 ANTH / ARENA LH 541.31.871

KESSEBÖHMER



MAGIC CORNER

ARENA / C RH

ARENA / C LH



NINKA MONDO **CORNER REVOLVING** 546.17.602 **UNIT** 546.17.603 542.24.513



545.94.612

545.93.431

KESSEBÖHMER TANDEM

ANTHRACITE ARENA STYLE

CHROME ARENA STYLE



HAFELEHOME



KESSEBÖHMER NO15 ARENA STYLE BAKING TRAY PULLOUT 549.24.343



HÄFELE PULLOUT STORAGE UNIT WIRE BASKETS 545.26.293



KESSEBÖHMER PORTERO I WHITE / CHROME 545.48.760



KESSEBÖHMER COMFORT II PULLOUT CHROME ARENA 545.53.674 ANTHRACITE 545.53.477



HÄFELE DOUBLE SOFT CLOSE PULL OUT STORAGE BASKETS, SMALL & LARGE 450MM 495.34.022 600MM 495.34.023



KESSEBÖHMER PORTERO II WHITE / CHROME 545.48.761



BLIND CORNER CABINET & LE MANS COMBO UNIT, LH

561.00.370 561.00.371



KESSEBÖHMER 270 CAROUSEL UNIT ARENA CLASSIC 542.31.250



HÄFELE SOFT **CLOSE MAGIC CORNER UNIT** WIRE BASKET LH & RH

548.16.202



NINKA CORNER CAROUSEL UNIT WHITE PLASTIC 541.45.837

STORAGE



KESSEBÖHMER IMOVE SINGLE SHELF WHITE - 600MM

ANTHRACITE - 600MM 504.68.313 WHITE - 900MM ANTHRACITE - 900MM 504.68.315 ANTHRACITE





561.02.164 561.02.163

HAFELEHOME

DRAWER ORGANISATION



DRAWER INSERT, ALL ROUNDER **CUTLERY TRAY** TO SUIT 400 AND 450MM DRAWER WHITE 495.42.030



HÄFELE CLASSIC **CUTLERY TRAY** TO SUIT 600MM DRAWER SILVER 495.42.004 WHITE



HÄFELE GRIP **CUTLERY TRAY** TO SUIT 600MM DRAWER ANTHRACITE PEARL 495.42.008 WHITE



NINKA CUSIO CUTLERY INSERT TO SUIT 450MM DRAWER TRANSLUCENT WHITE 556.24.842



HÄFELE SMART **CUTLERY TRAY - ALTO** TO SUIT 450MM DRAWER 495.42.002 WHITE

HÄFELE SMART

CUTLERY TRAY

TO SUIT 600MM DRAWER

HÄFELE CLASSICO **CUTLERY TRAY** TO SUIT 900MM DRAWER 495.42.007

NINKA CUSIO CUTLERY INSERT

TRANSLUCENT GRAPHITE 556.24.962

TO SUIT 900MM DRAWER



HÄFELE SPICE RACK INSERT TO SUIT 450MM DRAWER 556.60.789 WHITE 495.42.009

WASTE & LAUNDRY MANAGEMENT



HAILO JUMBO 42,

TO SUIT 400MM CABINET

HINGED PANEL

WASTE BIN

502.70.520

HAILO EURO CARGO ST60 WASTE BIN TO SUIT 600MM CABINET 503.70.455





HÄFELE 2 X 15L SOFT CLOSE, DOUBLE PULL OUT BIN TO SUIT 400MM CABINET 495.43.031

HÄFELE 2 X 20L SOFT CLOSE, DOUBLE PULL OUT BIN TO SUIT 400MM CABINET 495.43.030



NINKA 4.2L BIO BIN TO SUIT 400MM CABINET 495.43.002

HÄFELE WORKTOP

WASTE BIN 5L 11L

502.94.002 502.94.000



HAILO 2 X 33L LAUNDRY

TO SUIT 450MM CABINET

PULL OUT HAMPER

502.72.722



HÄFELE 1 X 35L OSKA LAUNDRY HAMPER TO SUIT 450MM CABINET 495.43.303





HAILO 18L DOOR MOUNTED BIN TO SUIT 450MM CABINET 495.43.042



HAILO 2 X 18L DOUBLE PULL OUT BIN TO SUIT 400MM CABINET 495.43.005



HAILO 2 X 38L DOUBLE PULL OUT WASTE BIN TO SUIT 450MM CABINET 503.70.332



HAILO 2 X 15L DOUBLE PULL OUT BIN TO SUIT 300MM CABINET 495.43.004



HÄFELE IRONFIX DRAWER MOUNT **IRONING BOARD** TO SUIT 450MM DRAWER 568.60.710



2X 20L OSKA WASTE **BIN COMBO** TO SUIT 450MM CABINET 561.00.015

LIGHTING



AL 1440


HÄFELE DOWNLIGHT 12V 2 PIECE KIT WARM WHITE COOL WHITE

HÄFELE DOWNLIGHT 12V 3 PIECE KIT 450.72.410 WARM WHITE 450.72.412 COOL WHITE

LIGHT KIT 450.72.414 WARM WHITE

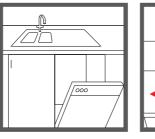
HÄFELE 5M STRIP LIGHTING 12V 450.72.404 450.72.416 COOL WHITE 450.72.408

HAFELEHOME



PLANNING TIPS

WHAT TO DO

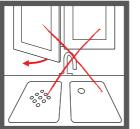


For ease of plumbing, place a dishwasher near the sink and allow a minimum 600mm space to 'house' it.

Allow a minimum 450mm either side of the cooktop for safety and extra working space.

Leave space between a cabinet and your wall so doors can be fully opened and the cabinet easily accessed.

WHAT NOT TO DO

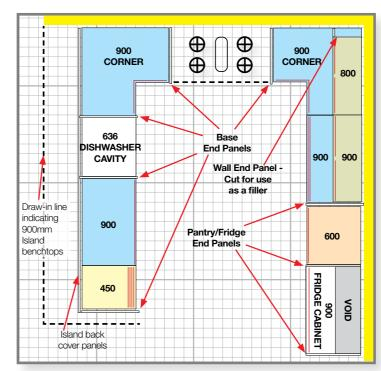




Don't place tall tapware in front of an opening window.

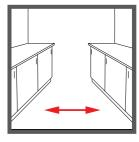
Don't place drawers in a corner where they can block other cabinets.

Don't place a cooktop next to a wall where it can cause overheating. Allow a minimum 450mm on either side.

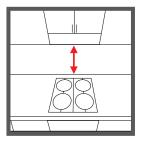






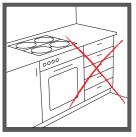


Allow a minimum 1.2m between opposite cabinets for maneuverability.

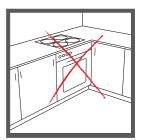


Allow a minimum 650mm between your cooktop and rangehood.





Don't install a full set of drawers next to a cooktop. This can provide easy access to a hot cooking area for young children.



Don't place your dishwasher or stove in a corner where it can block other cabinets.

DESIGN HINTS & TIPS

KITCHEN DESIGN EXAMPLE

Shown here is a sample of a kitchen design. This design highlights the cupboards used, and indicates where panels should be used. You'll notice that we have marked in a solid line, indicating the wall perimeter of the kitchen.

MEASURING TIPS

The first thing you need when you're thinking about a new kitchen is a working plan of your space. It's your starting point for designing, costing and building your perfect kitchen. We'll show you how to measure your kitchen space, locate your various services and fixtures, and then sketch your space on the grid provided.

With this sketch, you'll be able to plot a kitchen that suits your space and your needs. It is well worth taking the time to do this step correctly. It doesn't have to be a work of art, but it does need to be accurate.

1. BEGIN BY MEASURING YOUR WALLS

When measuring the widths of your walls, ideally measure at approximately 1m from the floor, keeping the measuring tape taut at all times (grab a friend to help with this step!). Starting in one corner of the room, measure to the adjacent wall and write down the measurement in millimetres. Go all around the room until all walls are measured. On a spare piece of paper, create a quick, rough sketch of your room shape and note your measurements against it as you move around the room. This will help to ensure you don't accidentally muddle up your measurements later on!

2. MEASURE YOUR CEILING HEIGHT

You'll need to know where to position the cabinetry on your wall, and that you have enough room for them. It's best to measure your ceiling height in several places, as floors can be uneven. Write down your measurements.

3. CREATE A SKETCH

Use the grid on the next page to create a sketch of your kitchen floor plan, and then transfer your measurements. See above for example.


4. MEASURE YOUR FIXTURES

Measure any windows and doors, remembering to always measure from the outside edge of the architrave. Also take measurements of their location on the wall, i.e. how far is the window located from the corner of the wall and how high is it from the floor.

5. LOCATE YOUR SERVICES

Find all your utility and services like electrical points, gas and plumbing and mark the relevant symbols onto your plan. Again, remember to note their height and position on the wall.

Symbols for the different utilities are shown below.

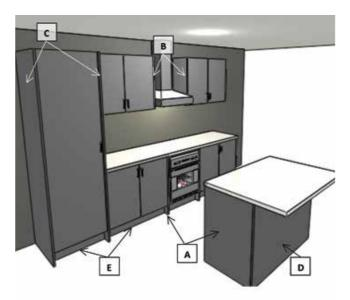


A PHONE JACK G GAS OUTLET () ELECTRICAL OUTPUT OO WATER OUTPUT

If you're still a bit uncertain about measuring up your kitchen properly, ask one of our kitchen expert's in-store for more information.

END PANELS & CAVITIES

TYPES OF PANELS AND THEIR PURPOSES



There are five types of panel you can install to give your new kitchen a clean finish. Each panel has a different purpose, explained below.

A. Base End Panel

Finishing exposed sides of base cabinets; placed either side of dishwasher cavity.

B. Wall End Panel

Finishing exposed sides of wall cabinets; used as filler panels (after cutting).

C. Pantry End Panel

Finishing exposed sides of pantry cabinets; to create a fridge box (the sides of the fridge wall cabinet); used as filler panels.

D. Island Back Panel

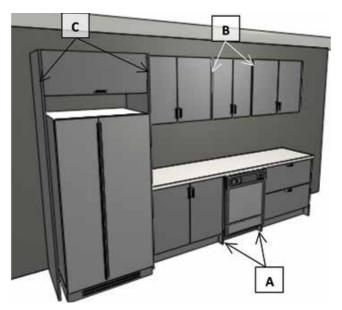
Finishing the cabinet backs of an island bench.

E. Kickboard

Hides adjustable feet of the base and pantry cabinets.



KITCHEN CAVITIES



Here are some useful measurements when planning out your kitchen cavities, commonly spaces for dishwasher and fridge.

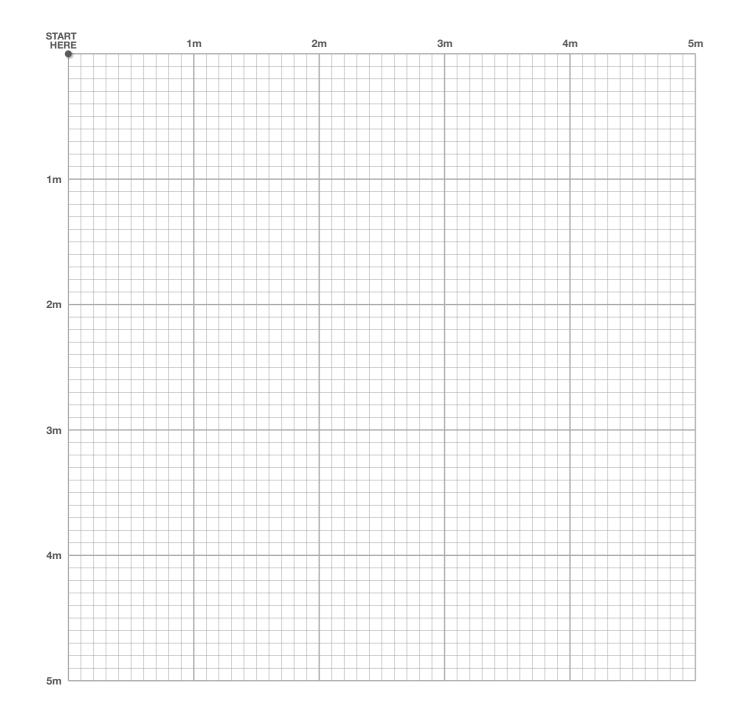
Dishwasher cavity: Leave a space of 636mm or more between two base cabinets. Base end panels are 18mm thick, so when you fix a panel to each exposed cabinet side there'll be at least 600mm of space for your dishwasher.

When using end panels for a dishwasher cavity, use wall end panels either side of a 600mm wall cabinet to keep alignment of your base and wall cabinets.

Fridge cavity: A space of 900mm in width should be sufficient, but check before you go ahead. You can also choose to mount an overhead fridge cabinet, between two pantry end panels. As the image shows, the fridge wall cabinet will mount to the front of the pantry end panels.

DESIGN SPACE

Measure and map out doors and windows. Make a note of which way they open. Locate and mark your plumbing and electrical outlets. Transfer all your measurements to the grid, and start designing!



DELIVERY & INSTALL

HOME DELIVERY

Your Principal kitchen is available for you to take home from your local store, flat-packed for transportation. Or we The Principal kitchen range is conveniently packed, making it simple for you to assemble and install. can arrange delivery to your home if you'd prefer, for an All cabinets are pre-drilled with all assembly hardware additional fee. Just ask one of our staff for more information included. Alternatively, speak to our staff who will be able (NB: 14 working days should be allowed for any items that to refer you to a suitable local trade professional to quote need to be ordered in to complete your kitchen). for the installation of your kitchen.







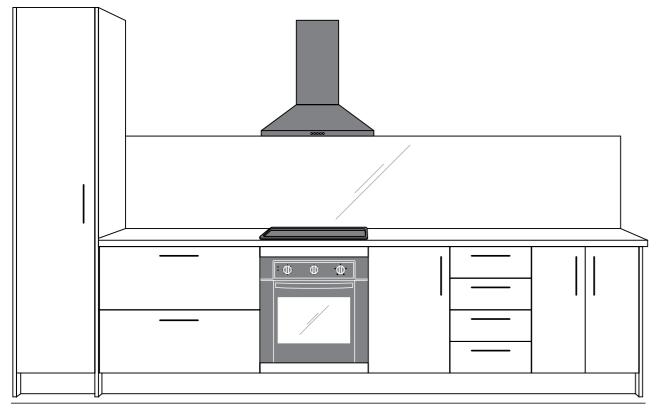
INSTALL IT YOURSELF

6 CABINET DESIGN

To help determine which kitchen is the right match, we have developed a pricing comparison guide for you. Please see in-store for Principal kitchens pricing. Based on a typical six cabinet straight line kitchen, the comparison guide makes it easy to compare the pricing for each of the styles.

| Cabinets | Doors & Drawer Fronts | Panels | Benchtop |
|-------------|-----------------------|-----------------|-----------------|
| Cabinets | Doors & Drawer Froms | Falleis | Benchtop |
| 1 x 450mm | 1 x 450mm | 2 x Pantry End | 1 x 600mm |
| Pantry | Pantry Door | | (deep) Laminate |
| 1 x 900mm | 1 x 900mm | 1 x Base End | |
| 2-Drawer | 2-Drawer Pack | | |
| 1 x 600mm | 1 x 450mm | 1 x 600mm | |
| Oven Base | Door | Oven Panel Pack | |
| 1 x 450mm | 1 x 450mm | 2 x 2400mm | |
| Base | 4-Drawer Pack | Kickboard | |
| 1 x 450mm | 2 x 300mm | | |
| 4-Drawer | Door | | |
| 1 x 600mm | | | |
| 2-Door Base | | | |

Every great Kitchen project needs to have all the essential components. Use this checklist to make sure you have all your bases covered before you build.



Design Plan

| | PANTRY 450 | DRAWER 900 | OVEN 600 | BASE 450 | DRAWER 450 | BASE 600 | |
|-----------|---------------|---------------|-------------|-------------|---------------|-------------|--|
| L BEP BEP | | | | | | EP | |

TEP

TEP

Pantry solutions Base storage \Box

Corner solution \Box



ESSENTIALS CHECKLIST

Have you marked on your plan before designing:

- Water and waste \Box
- Doorways and windows \Box
- Electrical outlets and existing lighting \Box

Have you selected your finishes:

- Doors and drawer fronts \Box
 - Benchtop
 - Splashback
 - Wall paint 🛛
 - Flooring 🗆

Have you included these essentials in your design:

- Drawers for cutlery \Box
 - Fridge 🗆
 - Pantry 🗆
- Handles for your cupboards \Box
 - Oven 🗆
 - Cooktop
 - Rangehood
 - Sink 🗆
 - Lighting 🗆
 - Bin 🗆

Have you selected your functional storage?:

- Overhead storage \Box
- Drawer organisation \Box
- Waste & Laundry management

WARRANTY INFORMATION

WARRANTY AGAINST DEFECTS

- 1. Our goods come with guarantees that cannot be excluded under the Australian Consumer Law. You are entitled to a replacement or refund for a major failure and for compensation for any other reasonably foreseeable loss or damage. You are also entitled to have the goods repaired or replaced if the goods fail to be of acceptable quality and the failure does not amount to a major failure. Where a failure does not amount to a major failure, the Independent Hardware Group is entitled to choose between providing you with a repair, replacement or refund. To obtain compensation, you would need to provide documentary evidence of the loss or damage suffered, and documentary evidence that such loss or damage was a reasonably foreseeable consequence of a failure by the Independent Hardware Group to comply with a consumer guarantee under the Australian Consumer Law. Such evidence may include photographs, statutory declarations, receipts or reports (eg from your doctor), depending on the loss or damage.
- 2. In addition to all rights and remedies to which you may be entitled under the Competition and Consumer Act 2010 and any other relevant legislation, the manufacturer warrants Principal kitchens to be free from defects in workmanship for a period of 10 years from the date of purchase.
- 3. In order to claim under this warranty simply visit the Independent Hardware Group store (Mitre 10, Home Timber & Hardware, Thrifty-Link or True Value Hardware), along with proof of purchase (typically this will be a receipt) and evidence of the fault (for example, a photo of the fault in the relevant product). Any cost incurred by you in bringing the product or evidence of the fault to the service desk will be borne by you. An inspection may be required. We will then arrange, at our option or at the option of the manufacturer, to either repair or replace the product, or refund your money and take back the product in accordance with our Returns Policy, a copy of which is available in store.
- 4. Our liability under this manufacturer's warranty is subject to us being satisfied that a defect was caused by defective workmanship, and was not caused by or substantially contributed to by other factors or circumstances beyond our control, including (but not limited to) defective installation, maintenance or repair, alteration or modification of the product in a manner not recommended by the manufacturers or any neglect, misuse or excessive use.
- 5. The benefits conferred by this manufacturer's warranty are in addition to all rights and remedies conveyed by the Competition and Consumer Act 2010, and any other statutory rights to which you may already be entitled, and this warranty does not exclude, restrict or modify any such rights or remedies that are implied by law.
- 6. This warranty is provided by the Independent Hardware Group Mitre 10 Australia Pty Ltd ABN 98 009 713 704. Home Timber & Hardware Group Pty Ltd ABN 64 004 037 049. 1/19 Corporate Drive, Heatherton, VIC 3202. Phone: 1300 880 440.

OUTDOOR KITCHEN WARRANTY

Principal Outdoor Kitchens are supported by a 10 year warranty for further information please vist www.principalkitchens.com.au

IMPORTANT - PLEASE READ:

All information and tips in this publication are of a general nature only and The Independent Hardware Group does not warrant the accuracy or completeness of the information and tips in this publication. This publication is not intended to be a substitute for expert advice. The Independent Hardware Group advises you to always consult an experienced and qualified person when undertaking jobs of this kind (including consulting a qualified trades person such as an electrician or plumber where relevant expert services are required). You should also consider any safety precautions that may be necessary when undertaking the work described in this publication (including wearing any necessary safety equipment such as safety glasses, goggles or ear protectors or hard hats). The information and tips in this publication are provided on the basis that The Independent Hardware Group excludes all liability for any loss or damage which is suffered or incurred (including, but not limited to, indirect and consequential loss or damage and whether or not such loss or damage could have been foreseen) for any personal injury or damage to property whatsoever resulting from the use of the information and tips in this publication. The Independent Hardware Group also notes that there may be laws, regulations or by-laws with which you must comply when undertaking the work described in this publication. You should obtain all necessary permissions and permits from council and/or any other relevant statutory body or authority before carrying out any work. Colours shown are as close as possible to actual product colours.

Always confirm your choice with the sample products shown on the in-store displays. Independent Hardware Group reserves the right to correct any printing errors.

Mitre 10 Australia Pty Ltd ABN 98 009 713 704. Home Timber & Hardware Group Pty Ltd ABN 64 004 037 049



Available from your leading independent hardware store:

