HOME Hardware It all starts at Home

DOOR-OLOGY



MEET WITH OUR IN-STORE DOOROLOGISTS



SPACIOUS & BREEZY

The Hamptons look is classic, breezy and spacious, with large windows and French doors letting in abundant natural light.

Extensive verandahs create easy indooroutdoor flow for gracious holiday entertaining that the original Hamptons beach houses were known for.

Making the most of natural light, that feeling of summer, coastal living and the freedom of holidays.

15% OFF*RRP^{*} HUME HAVEN ENTRANCE DOORS



HAMPTONS ELECANT I CRASTAL I SEASIDE RETREAT

SHAKER-STYLE DOORS

The shaker-style door is at the heart of a Hamptons style home. The name comes from their classic cabinetry with bevelled edges.

It's a clean and simple look that is stylish and can be carried throughout the home. Emphasise the Hamptons look with traditional handles.

NATURAL & COASTAL

The Hamptons look calls for natural materials, and wooden flooring delivers this, together with textured natural fibre carpets and rugs.

Choose light oak floors offset against clean white doors to capture a casual, coastal look.



VAUCLUSE PREMIER ENTRANCE



DOOROLOGIST TIP:

"After fitting and before final hanging, the ENTIRE DOOR MUST be properly sealed including the top and bottom rails. Did you know you can seal the top & Bottom rails with glue if you don't have any paint on-site at the time."







Gainsborough Florence Passage Leverset with Latch \$54 3285863

Gainsborough Carla Passage Leverset with Latch \$54 3200813

Gainsborough ENTER WITH STYLE

DOOROLOGIST HARDWARE RECOMMENDATIONS

To enhance this style with your door furnishings, consider using brass or gold-toned finishes, and classic lever styles. Delicate, curvaceous designs of Choice Carla, Florence levers and Oblong pull handle will look stunning on Hamptons-style doors with raised mouldings.



Gainsborough Trilock Traditional Knobset Double Cylinder Bright Goldtone **\$248** 3647484



Gainsborough Oblong 600mm Pull Handle \$274 4216495



Gainsborough Classic Series Diplomat Knobset Passage Bright Goldtone \$50 3463510

DOOROLOGIST TIP:

"Inspect the door before installation to ensure you have the correct size, and the type and if there are any visible defects. It is much easier to replace or change the product before it is installed."





MODERN MID-CENTURY | BOX MODERN

COLOUR PALETTE

The Modern colour palette consists of one colour to give that clean and calming look or the use of tones like neutrals, blacks and whites accented by bold colours defining that undeniable futuristic style.







"When installing a cavity unit always leave the centre brace in place. Only remove after the wall has been cladded and you are ready to install the door."





Gainsborough Alba Passage Leverset With Latch 64mm Rose

The straight, slimline profile of Avant's Alba lever with softened rounded edges makes it a popular choice for any modern home. 6687693



Gainsborough

The Gainsborough Avant Series provides the perfect finishing touch with extensive on-trend finishes and leading-edge styles to ensure the range perfectly suits a variety of interior designs.

Modern design meets user comfort with the Gainsborough Avant Collection. With its finger cutout, you will notice the comfort. Installation is simple with the QuickFix technology, using a standard 54mm door preparation. The passage, non-locking function means it can be used throughout the home such as living or bedroom doors when used with a latch.

Featuring the award winning, patented QuickFix™ technology means installation is simple and quick. Backed by a 15-year mechanical warranty, the Gainsborough Avant™ range is quality you can feel.



Avant with QuickFix Rivera Passage Leverset with Latch in Satin Graphite

Modern design meets user comfort with the Avant Rivera lever. With its ergonomic cut out, you will notice the difference. 6687669

AS SEEN ON THE BLOCK 2023



DOOROLOGIST TIP

"Light reflective colours are recommended on Entrance Doors to reduce the possibility of bow, twist or warp. (LRV) finish greater than 50 should be used and dark colours will void a timber door manufacturer's warranty."





The industrial look, once reserved for a super cool New York-style loft or warehouse conversions is now becoming increasingly popular in contemporary home design. Makes use of rustic and recycled material that focus on textures.

- Exposed Structure & Straight Line
- Colour & Oversized
- Metal & Brickwork
- Clever Storage Solutions

INDUSTRIAL NEW YORK INSPIRED | CONTEMPORARY

RAW & NEUTRAL

A combination of metal and wood, exposed brick and concrete are common elements of the industrial style.

Incorporating rustic and recycled elements mated to a mature and muted colour palette is a great design preference.

Turn to natural timber-coloured doors with metal elements, such as the lllusion range for external and the Strata with metal strip range for internal.






DOOROLOGIST TIP

"Door maintenance is necessary for long-term performance and periodic inspections are recommended. To clean your door, use a damp cloth. Do not hose or use chemicals or abrasives on your door. At the first signs of deterioration, your door should be properly refinished. Make sure that all surfaces of the door receive proper resealing and painting."



15% OFF* RRP* HUME BARN DOORS





Gainsborough Choice Pull Handle Oblong Matte Black 600mm \$169 5659081

Gainsborough's range of Pull Handles creates superior styling and a great statement on large format entry doors. When combined with a Mortice Lock, the pull handle offers unparalleled protection and security without compromising on style.


Matte black's striking, versatile appearance bridges traditional and modern styles. Consider this finish if you favour restraint, with bold accents accentuating the space.

The Gainsborough 450mm Oblong Pull Handle set is sure to make a statement on your external door. Manufactured using 304 grade stainless steel this impressive design offers uncompromised quality and durability. Easy to install and maintain, the pull handle is available in two contemporary finishes and is well paired with a deadbolt from the Choice range. Also available in 600mm length.

DOOROLOGIST TIP

"Correct storage of a door is important. Store flat in a dry and well-ventilated area before installation. Leaving them propped up against a wall can lead to bowing or cupping."





LIGHT

Natural daylight is rare for Scandinavians during the long winter months. Even during the summer, the light is softer than the bright sunlight in Australia. Therefore, the Scandi design is to let in as much natural light as possible and trap it in the home.

- Light & Bright
- 🖌 Clean design
- ✓ White Colours & Natural Timber
- Comfy & Cosy

SCANDI MINIMALIST | URBAN LUXE

The Scandi style is the hot trend of the moment. Inspired by the country-style Gustavian interiors from Sweden, the Scandinavian Modernist Minimalist movement or the Danish passion for Hygge, we can't seem to get enough of it.

SIMPLICITY

What makes the Scandi style? Is that the look is free from clutter! Scandinavians don't overdecorate, so stick to the motto of assessing a finished room and then taking one thing away. Clean lines are important to achieve this look. Consider the Nexus range for external options or explore our Lin1 and Lin10 from the internal Joinery range.





DOOROLOGIST TIP

"For Entrance Doors, it is advisable to opt for light-reflective colors to minimise the risk of bowing, twisting, or warping. Select finishes with Light Reflectance Value (LRV) greater than 50, as dark colors may nullify the warranty provided by the timber door manufacturer."





Choice Amelia Passage Lever Set in Bright Chrome \$54 3200797

DIY REWARDS IT'S FREE TO JOIN!



SEE BACK PAGE FOR MORE DETAILS



Neue Aurora Passage Lever Set in Matt Black \$66 6669162



Gainsborough Choice Ambassador Leverset Passage Satin Chrome **\$67** 3200524

DOOROLOGIST HARDWARE RECOMMENDATIONS


Matt black is an increasingly popular choice for kitchens and bathroom door fittings. However, if it's a little too bold for your taste, our chrome and stainless-steel finishes will do just the trick. Contemporary range are perfect for the Scandinavian look.











The Elite Aluminium Range is sleek, durable and effective in any weatherexposed situations. As the result of innovation and industry development, these architecturally designed doors work perfectly with timber or aluminium jambs and are beautifully powder coated for low maintenance.

ALUMINIUM ELITE











- Highly durable and effective in exposed weather situations
- Works with timber or aluminium jambs
- For ultimate weather protection match with the Weatherguard Timber Frame
- Low maintenance

ELITE WITH VJ PANEL (GLAZED)





XE11





XE13



DOOROLOGIST TIP

"Upon completing the installation of your door, conduct a thorough assessment encompassing clearance, swing, latch functionality, air tightness, gap analysis, and security aspects. Identifying and rectifying any issues at this stage ensures a professional-grade installation that guarantees long-lasting durability."

XE12



SIX FINISHES

MONUMENT



TRILOCK TECHNOLOGY





The Trilock electronic Freestyle smart lock entrance set with its curved and broad profile Aurora lever and long plate, with rounded edges makes it a popular choice of any entrance of any modern styled home.

The popular brushed stain chrome's finish works with many interior designs, including contemporary, modern and industrial.

The Trilock freestyle smart lock entrance set that lock's keylessly via the keypad and mobile App is the perfect addition to any modern home.

It can be paired with the Gainsborough Freestyle app for smart Bluetooth control which works on both iOS and Android smartphones. When connected with the Gainsborough Freestyle Wi-Fi Bridge and Door Sensor Kit (GFS001WHV kit sold separately) to enjoy complete remote access control.



DOOROLOGIST TIP:

"Overhead protection is essential for Timber Entrance Doors. The specific type and degree of required protection depend on factors such as your location and the door's orientation."



DIY REWARDS ARE YOU A MEMBER? IT'S FREE TO JOIN!



CAMPBELL BUILDING MATERIALS

182 BLACKWALL RD, WOY WOY, NSW 2256 PH: (02) 4341 1411

NAROOMA HOME HARDWARE

35 GLASSHOUSE ROCKS RD, NAROOMA, NSW 2546 PH: (02) 4476 0000

> DOWNLOAD DIGITAL CATALOGUE & PARTICIPATING STORES LIST



*On sale from Monday 11 March to Tuesday 30 April 2024, while stocks last. Excludes Volume Multi residential & Commercial Trade Accounts. All advertised goods are expected to be available for the duration of the promotion, but unforeseen circumstances may result in delay or unavailability. Prices stated are recommended only and may vary among stores. Please contact stores directly for product availability, prices, local delivery options, contactless transactions and the relevant terms and conditions of sale at that store. Some stores may not stock all of the advertised products, but those products are available to order in-store where local laws permit. All prices stated are correct at time of print and are subject to change due to unforeseen circumstances. Freight costs may result in higher than advertised prices in some stores. Sizes, colours and varieties may vary among stores. Unless otherwise stated, accessories shown are not included in the price. Some products may require assembly. All information or tips provided in this catalogue are of a general nature only and are not included in the price. Some products may reguire assembly. All information or these tips. We reserve the night to correct any printing errors. @2024 Mitre 10 Australia Pty Ltd ABN 98 009 713 704. Offer available in-store only. At participating stores only. ARP (Recommended Retail Price) of an item is the price at which the manufacturer or wholesaler recommends that we sell that item and is not necessarily its price offered for sale in the market.