

COMPLETE RANGE CATALOGUE

### ARE YOU READY TO PLAN YOUR NEW KITCHEN?



# **PLANNING**

## PLAN YOURSELF OR ASK FOR DESIGN ASSISTANCE

Visit principalkitchens.com.au to learn more about designing your own space or requesting assistance from a member of our design team - available nationally. Measure your space and plan your new kitchen using our online kitchen designer. Create your room, choose kitchen style, add kitchen elements - once it's complete you can print it out as a shopping list to take into your local store to order.

# **CONTENTS**

				QUARTZ	
PLANNING	02	LAUNDRY	<b>22</b>	SINKS	42
03	CONTENTS	<b>23</b>	DOOR RANGE	43	LINEN SINKS
IT'S YOUR DECISION	04	DESIRE PAINTED DOOR	24	SQUARELINE SINKS	44
05	HARDWARE	<b>25</b>	DESIRE TEMPO	45	ESSENTIALS SINKS
METRO	06	WARDROBES	<b>26</b>	PANTRY SOLUTIONS	46
07	BRIGHTON	<b>27</b>	OUTDOOR KITCHENS	47	STORAGE SOLUTIONS
MISSION BEACH	80	CABINETRY	<b>28</b>	DRAWER ORGANISATION	48
09	SORRENTO	29	CABINETRY	49	WASTE &   LAUNDRY
BEAUMARIS	10	IMPACT BENCHTOPS	30	CABINET LIGHTING	<b>50</b>
11	JAPANESE   PEAR	31	IMPACT BENCHTOPS	51	PLANNING TIPS
NEWPORT	12	LAMINATE BENCHTOPS	32	DESIGN TIPS	<b>52</b>
13	FUJI   WHITE	33	LAMINATE BENCHTOPS	<b>53</b>	MEASURING TIPS
KIRRA	14	ALUSION SPLASHBACKS	34	END PANELS & CAVITIES	54
15	SHAKER	35	ALUSION SPLASHBACKS	<b>55</b>	DESIGN SPACE
HAMPTON	16	DECORATIVE HANDLES	36	DELIVERY & INSTALL	<b>56</b>
17	PURITY	37	DECORATIVE HANDLES	<b>57</b>	WARRANTY INFORMATION
GRIGIO PIETRA	18	APPLIANCES	38	ESSENTIALS CHECKLIST	<b>58</b>
19	ANTRACITE	39	APPLIANCES	<b>59</b>	HÄFELE   AUSTRALIA
GRIGIO SETA	20	MIXER TAPS	40		
21	GLASS DOORS	41	MIXER   TAPS		

## IT'S YOUR DECISION

The very best kitchen solutions from around the world have been brought together to create a stunning range of modular kitchens, all available to order today.

Durability is key across the entire Principal range with doors and drawer fronts in quality melamine, UV lacquer, acrylic, 2 pack painted finishes, special order personal colours, cabinets made in Australia, soft close drawers and Italian soft close hinges. The care and attention to detail we put into every kitchen makes a world of difference.

### PRINCIPAL KITCHENS ARE READY TO ASSEMBLE AND INSTALL

Every detail of the kitchen you're about to discover has been designed around the very best in contemporary living. With clever storage solutions, the latest finishes and special touches to make your kitchen distinctly your own, Principal helps set a new standard in kitchen design trends. Discover durable and stylish benchtops and finish your room with sinks and tapware.

From traditional to ultra cool and contemporary looks there really is something to inspire everyone in a Principal kitchen.

Installing your Principal kitchen couldn't be easier with all assembly hardware included in our cabinet packs such as hinges, soft close runners, screws and cabinet feet. No separate purchases of this hardware or fasteners are required.

### OUR WARRANTY

Your kitchen is the heart to the home. So it's great to know your Principal kitchen is backed by a 10 year guarantee. All cabinetry features solid backs, moisture resistant E1 Australian particle board, quality polymer edging on all exposed edges of the cabinetry and multiple support rails to take substantial weight. Which means you can be sure your kitchen will withstand the realities of modern living.

### FINEST QUALITY FINISHES

Our kitchens are finished with the finest quality doors and drawer fronts in Melamine, UV, acrylic and 2 pack painted finishes, Italian soft close hinges, soft close drawer runners and hardware from Häfele and Kesseböhmer.

Quality and durability is key. Substantial 18mm doors on all our kitchens provide that premium feel.

### WITH YOU ALL THE WAY

Our team of designers are on hand to help you select the right kitchen for your home and your lifestyle. They know every detail of the kitchens inside and out, to give you the right advice first time, every time.

### THE ENVIRONMENT

Principal kitchens are committed to the environment and reducing the impact to the world's natural resources. With that in mind, we created a very high set of environmental standards for our kitchens.

- > We use E1 (low formaldehyde emitting) rated quality melamine board and panels as a minimum in the manufacturing of all cabinets, doors and laminate benchtops.
- > All cabinetry meets AS4707 standard as part of the Australian Forestry Certification Scheme.

## **HARDWARE**



# PRINCIPAL IS PARTNERED WITH HÄFELE TO DELIVER YOU PREMIUM EUROPEAN HARDWARE AND ACCESSORIES

Step into a world of premium hardware options for your new kitchen, wardrobe, or laundry, as Principal and Häfele join forces. With a remarkable 100-year legacy, Häfele is a globally renowned brand synonymous with top-quality cabinet hardware. We're thrilled to offer their premium soft close hardware options, perfectly tailored to complement the superior craftsmanship of the Principal range. Trust in the expertise and excellence that this partnership brings to enhance your living spaces.



### SOFT CLOSE ITALIAN HINGES

Say farewell to noisy disruptions with our soft close hardware, designed to deliver graceful and silent closing motions for both drawers and doors. Our meticulously crafted premium components ensure smooth and gentle closures. Embrace the tranquility and elegance that soft close hardware brings to your kitchen and where slamming sounds become a thing of the past.



# HIGH-QUALITY HINGES AND RUNNERS, NO EXTRA COST

Experience exceptional quality in our Principal range with complimentary, premium hinges and runners. Crafted with precision, these superior components offer durability and seamless operation, adding a touch of luxury to your kitchen at no additional expense. Enjoy unparalleled functionality and aesthetics without stretching your budget.



### METAL SIDED DRAWERS

Elevate the aesthetics of your kitchen with our metal sided drawers, showcasing a double wall design that discreetly hides the runners from view, resulting in a sleek and uncluttered appearance. Enjoy the added touch of luxury as our drawers come standard with soft-close hardware, ensuring gentle and silent closure for a seamless experience.



### METRO - WHITE MATT PREMIUM MELAMINE



Image represents Principal cabinets and doors. Other products and accessories are for illustrative purposes only.

# **METRO**

Classic, timeless and clean lines. Metro white doors work perfectly in any kitchen. Clean, simple lines with a smooth soft close motion.

### BRIGHTON - LIGHT GREY GLOSS UV LACQUER




Image represents Principal cabinets and doors. Other products and accessories are for illustrative purposes only.

# BRIGHTON

Featuring UV lacquer with an ultra high gloss finish for high impact. Brighton is eye catching and stylish in neutral grey and has a matching colour polymer edge on the doors and drawer fronts.

# Principal.

### MISSION BEACH - WHITE GLOSS UV LACQUER



Image represents Principal cabinets and doors. Other products and accessories are for illustrative purposes only.

# MISSION BEACH

Brighten up your kitchen with Mission Beach white gloss doors and drawers. UV Lacquer finishes provide added protection from natural light.

### SORRENTO - DARK GREY GLOSS UV LACQUER




Image represents Principal cabinets and doors. Other products and accessories are for illustrative purposes only.

# SORRENTO

Effortlessly eye catching, the high gloss finish of this sleek, modern kitchen creates immediate impact in your home. Features UV lacquered door with colour matched edging.

### BEAUMARIS - GREY METALLIC GLOSS ACRYLIC



Image represents Principal cabinets and doors. Other products and accessories are for illustrative purposes only.

# **BEAUMARIS**

Chic in metallic grey, this kitchen has an ultra high gloss finish with an illuminating glass effect.

### JAPANESE PEAR WOODGRAIN - GLOSS UV LACQUER




Image represents Principal cabinets and doors. Other products and accessories are for illustrative purposes only.

# JAPANESE PEAR

Featuring a luxurious 3D edge, the high gloss UV lacquer doors offer an exceptionally modern glass effect and deceptively real glazed appearance.

### NEWPORT - WHITE GLOSS 2 PACK PAINT




Image represents Principal cabinets and doors. Other products and accessories are for illustrative purposes only.

# **NEWPORT**

Create the ultimate in crisp, sleek design with the timeless gloss white Newport style.

### FUJI WHITE - WHITE GLOSS ACRYLIC



Image represents Principal cabinets and doors. Other products and accessories are for illustrative purposes only.

# FUJI WHITE

A stunning collection of ultra modern doors with a high gloss acrylic white finish - producing deceptively real glazed appearance.

### KIRRA - WHITE SATIN 2 PACK PAINT




Image represents Principal cabinets and doors. Other products and accessories are for illustrative purposes only.

# **KIRRA**

Made and crafted in Italy, the Kirra style provides a modern satin white finish and seamless 2 pack painted door.

### SHAKER - WHITE SATIN 2 PACK PAINT



Image represents Principal cabinets and doors. Other products and accessories are for illustrative purposes only.

# SHAKER

Shaker's crisp, white colour and satin texture combination creates a kitchen of striking contrasts. Drawing its inspiration from the classic Shaker door, this style is instantly appealing in all spaces.

### HAMPTON - WHITE GLOSS 2 PACK PAINT




Image represents Principal cabinets and doors. Other products and accessories are for illustrative purposes only.

# **HAMPTON**

Hampton is a timeless kitchen style whilst providing warmth and versatility to combine with a multitude of benchtop and splashback decors. A classically styled white gloss finish with elegantly cut detail and raised centre panel commands attention, whilst providing warmth and versatility to combine with a multitude of benchtop and splashback decors.

### PURITY - WHITE GLOSS 2 PACK PAINT




Image represents Principal cabinets and doors. Other products and accessories are for illustrative purposes only.

# **PURITY**

A sleek and modern high gloss white kitchen. The integrated J-pull handle creates a sophisticated designer look and avoids the need for handles.

# Principal.

### GRIGIO PIETRA - SUPERMATT UV LACQUER




Image represents Principal cabinets and doors. Other products and accessories are for illustrative purposes only.

# GRIGIO PIETRA

Adds a pleasant, silk-effect feel to the refined and modern elegance of the UV matt finish.

### ANTRACITE - SUPERMATT UV LACQUER




Image represents Principal cabinets and doors. Other products and accessories are for illustrative purposes only.

# **ANTRACITE**

Supermatt surface that stands out for its modern aesthetic.

### GRIGIO SETA - SUPERMATT UV LACQUER



Image represents Principal cabinets and doors. Other products and accessories are for illustrative purposes only.

# GRIGIO SETA

An innovative, soft-touch, matt lacquer finish.

### **GLASS DOOR STYLES**



WHITE GLOSS, CLEAR GLASS 2 PACK PAINT

# SHOWCASE

The Showcase overhead doors feature 4mm toughened glass, a gloss white finish frame and is crafted in Italy.

Paired here with the Principal Hampton doors, this style will give your kitchen an elegant and unique look.



WHITE SATIN, CLEAR GLASS 2 PACK PAINT

# **VISTA**

The Vista Single pane glass door is a timeless kitchen style and is immediately obvious why its appeal never diminishes. A classically styled white satin finish suits the Kirra & Shaker door finish.



### LAUNDRY









Image represents Principal cabinets and doors. Other products and accessories are for illustrative purposes only.

# LAUNDRY

Design a laundry that looks great and functions well. Create a place for everything and showcase your interior style with complimentary finishes. Clever storage options, designer cabinetry and a large accessory range will allow you to add a modern finishing touch. The Principal functional laundry range has everything you're looking for and more.

# PRINCIPAL DOOR RANGE



Metro - White Matt Premium Melamine



**Brighton** - Light Grey Gloss UV Lacquer



Mission Beach -White Gloss UV Lacquer



Fuji White -White Gloss Acrylic



Purity JPull - White Gloss 2 pack paint



Shaker - White Satin 2 pack paint



**Hampton** - White Gloss 2 Pack Paint



Kirra - White Satin 2 Pack Paint



Newport - White Gloss 2 Pack Paint



Sorrento - Dark Grey Gloss UV Lacquer



Beaumaris - Grey Metallic Gloss Acrylic



Japanese Pear -Woodgrain Gloss, **UV** Lacquer



Grigio Pietra -Supermatt UV Lacquer




Antracite - Supermatt **UV** Lacquer




Grigio Seta -Supermatt UV Lacquer



JPull White -Satin 2 pack paint



Showcase - White Gloss Clear Glass 2 Pack Paint



Vista - White Satin Clear Glass 2 Pack Paint

### DESIRE PAINTED DOOR RANGE





## DESIRE PAINTED DOOR RANGE

The Desire painted door range has been developed to bring you unlimited options when designing your kitchen. You can choose from 4 unique door designs, unlimited colour options from the Dulux and Wattyl colour palettes and two finishes.

We also guarantee all doors with a 10 year warranty and are confident in the quality of our products but we advise you clean your doors with care. When cleaning your doors we suggest you use a good microfibre cloth to avoid scratching or damaging the surface. If the marks or stains are especially stubborn you can use a mild detergent and warm water on the microfibre cloth too.

# **DESIRE TEMPO** MADE TO ORDER DOOR RANGE

A seductive variety of timeless neutral colours and decorative finishes are offered in the MELAMINE doors & panels range. Ultramatt range are an acrylic, premium surface with fingerprint and scuff resistant properties, perfect for households with high-traffic areas.

Ravine range showcases the best natural touch timber surface lightly coloured with warm and inviting shades. Woodmatt finish has a fine textured surface that offers good durability while retaining a high degree of decorative clarity.

- > Durable, hygienic and low maintenance solution > 18mm Thickness
- > Scratch and moisture resistance
- > 1mm PVC Edging

- > Australian Made
- > 7 year warranty







**Black** Woodmatt



Lava Ultramatt



Sterling Ultramatt



Natural Oak Ravine



Prime Oak Woodmatt



Tasmanian Oak Woodmatt



Maison Oak Ravine



Mink Ultramatt



**Jasmine** Ultramatt



**Aluminium** J-Pull



Black Anodised J-Pull

Available with Desire Tempo range only.

Principal Kitchens | 25 24 | Principal Kitchens


### WARDROBES



Artisian Oak



Natural Oak



White



Image represents Principal cabinets and doors. Other products and accessories are for illustrative purposes only.

## WARDROBES

- Premium Häfele hardware including double wall soft close drawers.
- DIY friendly/easy to assemble Pre-drilled with all assembly hardware included.
- Cabinets are Australian made and manufactured.
- Full range of wardrobes accessories available.
- 16 separate modules per colour.
- 10 year warranty.
- 16mm solid backs.

### **OUTDOOR KITCHENS**



## **OUTDOOR KITCHENS**

Whether you're looking for a holiday getaway in your backyard or an entertainer's dream area, the new outdoor Kitchen range from Principal will make it happen.

Take advantage of the many options including a beverage fridge and a variety of cabinet configurations, we make sure you can have all the creature comforts brought outdoors with you.

Designed and manufactured from hard-wearing, water-resistant materials, a Principal outdoor kitchen will still be looking good after many years of cooking and entertaining.

Featuring Australian made cabinets, premium Häfele hardware and Australian manufactured 12mm compact laminate benchtops and doors, the range is durable, antibacterial, water resistant and hard wearing.

With two door colours and four Benchtop colours to choose from, your outdoor kitchen can make a statement or sit unassumingly within your outdoor area.

From morning to night, a family dinner or large gathering, the outdoor kitchen is ready for it all.

## BENCHTOP & DOOR COLOUR RANGE

AUSTRALIAN MANUFACTURED COMPACT LAMINATE

Compact 12 mm Laminate is durable, antibacterial, water resistant and hard wearing benchtops available in 4 colours, Calcutta Grey, White Cement, Catalina Marble, Metallic Texture. Compact Laminate is durable, antibacterial, water resistant and hard wearing. Doors available in 2 colours, Black and Charcoal




Calcutta Grey




White Cement



Catalina Marble



Metallic Texture



Black

Door

Charcoal



ISLAND GOURMET ELITE BY HEATLIE

The Island Gourmet Elite is Heatlie's Australian made, outdoor kitchen BBQ solution. Drop this built-in BBQ into your benchtop with minimal fuss and start entertaining your friends and family with ease. The Island Gourmet Elite comes in two sizes, the 600 and the 850, and has some serious versatility.

Sitting level with minimal obtrusion, this outdoor kitchen BBQ features innovative Zero Clearance technology that allows for the barbecue to be built into any outdoor benchtop, including combustible materials (a first of its kind!). This leads to a stylish look that is cohesive with any design aesthetic whilst providing you with a high-quality Alfresco cooking experience.

# **CABINETRY**

Our Principal cabinetry range has a huge number of options from base, tall wall, short wall, oven, microwave, pantry, drawer as well as corner options. All our cabinets are made in Australia from E1 moisture resistant particle board.



**Base Cabinet** 150, 200, 300, 350, 400, 450, 500, 600, 700, 800, 900, 1000mm



**Oven Cabinet** 600 & 900mm



**Corner Cabinet** 900 X 900mm



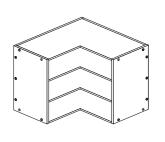
**Blind Corner Cabinet** 1100mm



**Short Wall Cabinet** 150, 200, 300, 350, 400, 450, 500, 600, 700, 800 & 900mm



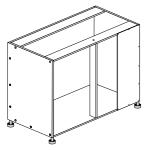
**Tall Wall Cabinet** 150, 200, 300, 350, 400, 450, 500, 600, 700, 800 & 900mm



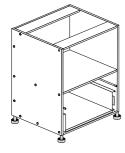
**Short Corner Wall Cabinet** 600 X 600mm



**Tall Corner Wall Cabinet** 600 X 600mm



**LeMans Cabinet Combo** 1100mm



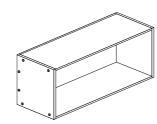
**Cabinet With 1 Drawer** 600mm, With Microwave Opening



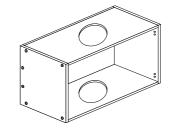
**Cabinet With 2 Drawer** 900mm



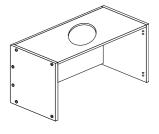
**Cabinet With 3 Drawer** 600, 800 & 900mm



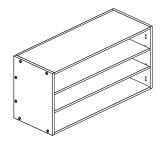
**Over Fridge Cabinet** 800, 900 & 1000mm



**Rangehood Cabinet** 600 & 900mm



Integrated Rangehood 600 & 900mm



**Short Free Flap Cabinet** 800 & 900mm



**Cabinet With 4 Drawer** 450mm



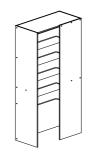
2 Drawer Oven Tower 600mm, With Microwave Opening



3 Drawer Oven Tower 600mm



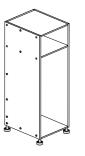
**Double Oven Tower** 600mm, With 2 Drawers



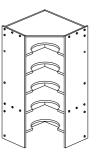
**Blind Corner Pantry** 1100mm



**Pantry Cabinet** 300, 400, 450, 600, 800



**Pull Out Pantry** 300mm (Mechanism sold separately)



**Corner Pantry** 1010mm



**3 Drawer Pantry Cabinet** 600mm, Internal Drawers



All drawers are soft close as standard. Installed height of base cabinets 860mm. Installed height of tall cabinets 2204mm. Short wall 592mm high, Tall wall 720mm high. Appliance dimensions to be checked against cabinets prior to order.



# MIROSTONE® **BENCHTOPS**

Mirostone® is a range of 20mm durable solid surface benchtops that have all the beauty and feel of natural stone combined with exceptional practicality.

Mirostone® is the perfect surface for domestic kitchens, but is equally at home in the bathroom or bedroom.

Mirostone® can be safely installed in your home using standard woodworking tools so therefore successfully avoids all the time consuming delays and inconvenience of other surfaces.

Mirostone® is a modified acrylic meaning unlike stone composites and other surfaces in the market, it can be repaired and renewed with ease.



# **COLOUR RANGE**



Capri Standard Benchtop



**Aspen White** 

Standard Benchtop

**Alpine Warm Grey** Premium Benchtop Premium Benchtop



Iconic Sand Standard Benchtop



Ash Fall Premium Benchtop



**Diamond White** Premium Benchtop



**Bianco Marble** Premium Benchtop



# DUROPAL® QUADRA

Duropal® Quadra 38mm laminate benchtops are made in Germany with uncompromising quality and sustainably sourced materials and can be used wherever very high demands are made on surface resistance and durability. Thanks to their hygienic advantages, the classic areas of application in kitchens and bathrooms are the perfect fit.



**Pale Lancelot** Fine Grain Benchtop




**India White** Sand Pearl Benchtop




**Bellato Gray** Sand Pearl Benchtop



**Quartz Stone** Volcano Benchtop



Cararra Marble Enchanced Semi Matt Benchtop




Sand Pearl Benchtop



**Black Brazil** Volcano Benchtop



Oiled Oak Natural Oak Benchtop



**Icy White** Xtreme Matt Benchtop



Volcano Black Xtreme Matt Benchtop

# polytec

# LAMINATE BENCHTOPS

Laminate benchtops are designed for applications such as kitchen benchtops, counter tops, bathroom vanities and laundry benchtops where a durable decorative surface is required.

Our laminate benchtop range is:

- Tough and durable
- Resistant to cracking and chipping
- Moisture resistant E0 (lightweight) LDF substrate
- Available in 21mm, 33mm and 40mm
- Available in Gloss, Matt, Smooth and Matera finishes
- Available in a maximum of 3600mm lengths x 1200mm widths
- Made in Australia
- Many more colours and finishes available



## MATERA RANGE



Matera Athena Stone



Matera Grey Cement



Matera Tunisia Stone



Matera Bernini Marble

Matera

Matera

White Cement

Navona Stone



Matera

Calacutta D'oro


Matera Portland Stone



Matera Calacutta Grey



Matera Dark Cement



Matera Catalina Marble



Matera Desideria Marble



## STANDARD LAMINATE RANGE



Agave Smooth Finish




**Botanic** Smooth Finish



Black Woodmatt / Matt Finish



**Cosmic Granite** Smooth Finish




Blanco Marquina Gloss / Matt Finish



**Oasis** Smooth Finish



**Ochre Figured Wood** Smooth Finish



**Charcoal Fabrini** Matt Finish



**Forage** Smooth Finish



Marmo Di Torre Smooth Finish



Florentine Walnut Woodmatt Finish



**Fontaine** Matt Finish



Pallido Smooth Finish



**Classic White** Gloss / Matt Finish



**Onyx Figured Wood** Smooth Finish



**Nero Granite** Matt Finish



**Notaio Walnut** Woodmatt Finish



**Topiary** Smooth Finish



**Natural Oak** Matt Finish



**Privincial Lime Stone** Smooth Finish



**Portofino Stone** Smooth Finish



Prime Oak Woodmatt Finish



Tasmanian Oak Woodmatt Finish



Pearl Fabrini Matt Finish



**Temple Stone** Matt Finish

# **ALUSION SPLASHBACKS**



Aluminium composite splashbacks, a sleek and modern alternative to glass, acrylic and tiled splashbacks, Alusion is a versatile choice for those looking for an affordable yet durable kitchen splashback material. Its perfectly smooth surface in high gloss or matt finish and modern colour selection will make your kitchen stand out from the rest!






# **ALUSION SPLASHBACKS**



Alusion Sunset Illusion Gloss



Alusion Dark Grey Matt



Alusion Pearl White Gloss



Alusion Nano White Silver Gloss



Alusion Spectra Copper Gloss



Alusion Champagne Silver Matt



Alusion Pearl Black Gloss



Alusion Nano Champagne Silver Gloss



Alusion Spectra Purple Gloss



Alusion Silver Grey Matt




Alusion Flash Silver Matt



**Alusion** Flash Green Matt



**Alusion** Nano Flash Silver Gloss



**Alusion** Dark Grey Silver Matt



**Alusion** Champagne Matt



**Alusion** Metallic Blue Matt

# **DECORATIVE HANDLES**



# **DECORATIVE HANDLES**







**Handle Jig Template** 001.35.090




Handle

170 X 35mm

491.41.056

**Matt Stainless Steel** 





Handle

**Stainless Steel Matt Plated Chrome** Handle 136 X 27mm 128 X 25mm 491.41.757 491.42.054





**Matt Plated Chrome** Handle 138 X 28mm

**Matt Chrome Plated** 

Handle

135 X 35mm

491.41.906

491.42.004











**Antique Tin Colour** Zinc Alloy Handle 110 X 28mm 491.42.437









Handle 172 X 24mm 491.61.026



**Antique Iron** Handle 136 X 33mm 491.41.504

**Matt Black** Zinc Alloy Knobs 31 X 20mm 491.42.002









Knob

**Antique Iron Antique Iron** Knob



**Polished Chrome** Knob 20 X 25mm 491.51.380



**Nickel Brushed** 

Zinc Alloy Knob

31 X 20mm

**Matt Black Steel** Handle 168 X 35mm 491.41.041



**Chrome Polished** 

Handle

220 X 30mm

491.41.090

**Nickel Brushed** Zinc Alloy Handle 204 X 26mm 491.42.418

Handle 220 X 30mm 491.41.093

**Black Matt Zinc** 







**Black Matt Zinc** Handle 170 X 28mm

491.41.110

White Matt Zinc Handle 170 X 28mm 491.41.112

**Black Matt Zinc** Handle 138 X 28mm 491.41.120

**Matt Black Zinc** Handle 172 X 24mm 491.41.140

**Gold Colour Brushed** Zinc Alloy Handle 205 X 160mm 491.42.028

Matt Black Zinc Handle 180 X 28mm

491.41.136

Handle 224 x 28mm 491.42.478



**Natural Oak Lacquered** 

**Natural Oak Lacquered** 

Handle 144 x 35mm 491.42.476

Cabinet doors and drawers are not pre drilled for handles.

Cabinet doors and drawers are not pre drilled for handles.

# **APPLIANCES**



# **APPLIANCES**





**5 Function Oven 60cm** Mechanical timer 538.01.151



**5 Function Oven 60cm** Digital clock & timer 538.01.161



**9 Function Oven 60cm**Digital clock & timer
538.01.171



Slide-out Rangehood 60cm 539.80.351



Tapered Canopy Rangehood 60cm 539.80.361



Tapered Canopy Rangehood 90cm 539.80.362



Built-in Rangehood 60cm 539.80.620



**4 Burner Gas Cooktop 60cm** Enamel trivet 538.01.871



**4 Burner Gas Cooktop 60cm** Cast iron trivet 538.01.881



**5 Burner Gas Cooktop 90cm** Cast iron trivet 538.01.893



Built-in Rangehood 90cm 539.80.622



**4 Burner Gas On Glass Cooktop 60cm**538.01.651



**5 Burner Gas On Glass Cooktop 90cm**538.01.673



Induction Cooktop 60cm
Touch control
538.01.921



Ceramic Cooktop 60cm Touch control 538.01.911



Ceramic Cooktop 90cm Touch control 538.01.933



Freestanding Dishwasher 60cm 539.20.161



Microwave Built-in 60cm 538.31.370



**9 Function Built-in Oven 90cm**538.01.183

# MIXER TAPS











**Polished Chrome** 566.68.250



Stainless Steel 566.68.080



**Polished Chrome** 566.68.270



Stainless Steel 566.68.090



**Polished Chrome** 566.58.200



**Polished Chrome** 569.40.210



Matt Black / Chrome 566.68.301



**Polished Chrome** 569.40.200



**Stainless Steel** 569.41.030



**Gun Metal PVD Brushed** Stainless Steel 566.69.340



**Black PVD Brushed** Stainless Steel 566.68.340



Gold PVD Brushed Stainless Steel 566.68.840



**Polished Chrome** 569.40.220



**Polished Chrome** 569.41.250



**Matt Black** 569.41.310



**Matt Black** 566.68.311



**Matt Black** Flat 566.68.321



**Polished Chrome** Gooseneck 566.58.220



Black PVD Brushed / Polished Chrome 566.69.351



Black PVD / Brushed Stainless Steel 566.68.360





# QUARTZ COMPOSITE SINKS



# HAFELE



MADE IN GERMANY



Single Bowl Onyx 570.30.260



**Double Bowl Sink** Onyx 570.97.230



**Double Bowl Sink With Drainer** Onyx 570.99.240



Single Bowl Sink

Stainless steel

567.33.606

Drainer Tray Stainless steel 567.34.974



**Laundry Sink** 

Stainless steel

567.33.616

LINEN TEXTURED SINKS

Colander Stainless Steel 567.34.952



1 & 3/4 Bowl Sink

Stainless steel

567.33.626

Single Bowl Sink Gun metal 567.33.646



**Double Bowl Sink** 

Stainless steel

567.33.636

Laundry Sink Gun metal 567.33.656



Single Bowl Laundry Sink Onyx 570.30.270



Single Bowl With Drainer Onyx 570.97.200



**1 & 3/4 Bowl Sink With Drainer** Onyx 570.97.220

**Double Bowl Sink With Drainer** 

570.99.740



**1 & 3/4 Bowl Sink** Gun metal 567.33.666



Double Bowl Sink Gun metal 567.33.676



**Drainer Tray**Gun metal
567.34.975



Colander Gun metal 567.34.953



Single Bowl Alpina 570.30.760



0

**Single Bowl Laundry Sink** Alpina 570.30.770



Single Bowl With Drainer Alpina 570.97.700



**1 & 3/4 Bowl Sink With Drainer** Alpina 570.97.720



# **SQUARELINE SINKS**





567.33.306



**Laundry Bowl Sink** 567.33.316



1 & 3/4 Bowl Sink 567.33.326



**Double Bowl Sink** 567.33.336



**Single Bowl Sink** With Drainer 567.33.346



1 & 3/4 Bowl Sink With Drainer 567.33.356



**Double Bowl Sink** 567.33.366



**Universal Drainer Mat** 567.34.970



Colander 567.34.951

SQUARELINE PLUS SINKS



Wire Basket 567.34.910



**Drainer Tray** 567.34.971



1 & 3/4 Bowl Sink

**R/H Drainer** 

567.31.221







**Double Bowl Sink** 567.33.250



1 & 3/4 Bowl Sink L/H Drainer 567.31.222



**Laundry Bowl Sink** 567.33.260



Single Bowl Sink R/H Drainer 567.31.201



Single Bowl Sink 567.33.200

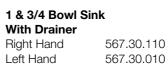
# **ESSENTIALS SINKS**



Single Bowl Sink With Drainer

Right Hand Left Hand

567.01.024 567.01.025



Left Hand



Undermount 1 & 3/4 Bowl Sink 567.33.116



Laundry Bypass Kit 567.34.980



Undermount **Double Bowl Sink** 567.33.106



**Double Bowl Sink Accessory Pack** 567.34.900



**Double Bowl Sink** With Drainer Right Hand

Left Hand





HAFELE

Single Bowl Sink 567.33.130



**Laundry Tub** 567.30.120



**Round Bowl Sink** 567.56.000



1 & 3/4 Bowl Sink **Accessory Pack** 567.34.901



**Drainer Tray** 567.34.973



# PANTRY SOLUTIONS



The Principal Range utilises Kesseböhmer by Häfele to add functionality to your kitchen. Manufactured in Germany, Kesseböhmer by Häfele accessories are the perfect combination of style and practicality.



Kesseböhmer Dispensa Chrome Arena Style 546.51.321




Kesseböhmer Convoy Centro Glass Arena Vario 545.81.683



Kesseböhmer Tandem Chrome Arena Style 545.94.612 Anthracite Arena Style 545.93.431



Kesseböhmer Convoy Lavido Glass Arena Vario 549.62.516 Anthracite Arena Style 549.63.916



**Anthracite** Arena Style



Chrome Arena Style



Chrome **Arena Classic** 

# BASE STORAGE





Kesseböhmer No15 Arena Style 2 tier pullout 549.24.320



Kesseböhmer Dispensa Junior III Arena Style 545.11.614



**Cleaning Agent pullout** White plastic 549.24.912



Kesseböhmer No15 Arena Style Towel rail pullout 549.24.333



Häfele 150mm wide pullout Wire baskets 495.35.000



Kesseböhmer **Cooking Agent pullout** Silver plastic 549.24.972



Kesseböhmer No15 Arena Style Baking tray pullout 549.24.343



Häfele pullout storage unit Wire baskets 545.26.293



Kesseböhmer Portero I White / chrome 545.48.760



Kesseböhmer Comfort II pullout Chrome Arena 545.53.674 Anthracite 545.53.477



Häfele double soft close pullout storage baskets, small & large

450mm 495.34.022 495.34.023 600mm



Kesseböhmer Portero II White / chrome 545.48.761

## CORNER SOLUTIONS



Kesseböhmer

LeMans corner unit Arena style RH 541.32.620 Arena style LH 541.32.621



Kesseböhmer LeMans corner unit Anth / Arena RH 541.31.870 Anth / Arena LH 541.31.871





LeMans combo unit RH 561.00.370 LH 561.00.371

Blind corner cabinet &



Häfele soft close corner unit Wire basket LH & RH

548.16.202



Kesseböhmer Magic Corner 546.17.602 Arena / C RH Arena / C LH 546.17.603



Ninka Mondo corner revolving unit 542.24.513



Kesseböhmer 270 Carousel unit Arena Classic 542.31.250



Ninka corner carousel unit White plastic 541.45.837

## **STORAGE**





Kesseböhmer iMove single shelf

White - 600mm Anthracite - 600mm White - 900mm Anthracite - 900mm





Kesseböhmer iMove **Double Shelf** White Anthracite



Free Flap cabinet 504.68.623 800mm 504.68.323 900mm

561.02.164 561.02.163

556.24.962

495.42.007

495.42.009

# DRAWER ORGANISATION



**Drawer Insert, All rounder** cutlery tray

To suit 400 and 450mm Drawer White 495.42.030



Häfele Classic cutlery tray

To suit 600mm drawer Silver 495.42.004



Häfele Grip cutlery tray To suit 600mm drawer

Anthracite Pearl

495.42.008



Ninka Cusio cutlery insert To suit 450mm drawer

Translucent White

White

White

To suit 900mm drawer 556.24.842 Translucent Graphite



Häfele Smart cutlery tray - Alto To suit 450mm drawer 495.42.002

Häfele Smart cutlery tray To suit 600mm drawer

556.60.789



Häfele Classico cutlery tray

To suit 900mm drawer

White

Ninka Cusio cutlery insert

Häfele Spice rack insert To suit 450mm drawer White

WASTE & LAUNDRY MANAGEMENT



Hailo Jumbo 42, hinged panel waste bin To suit 400mm cabinet 502.70.520



Hailo Euro Cargo ST60 waste bin To suit 600mm cabinet 503.70.455



mounted bin 495.43.042



Hailo 18L door To suit 450mm cabinet



HAFELE

Hailo 2 X 18L double pullout To suit 400mm cabinet

495.43.005



Häfele 2 X 15L soft close, double pullout bin

To suit 400mm cabinet 495.43.031



Häfele 2 X 20L soft close, double pull out bin To suit 400mm cabinet

495.43.030



Hailo 2 X 38L Double Pull out waste bin

To suit 450mm cabinet 503.70.332



Hailo 2 X 15L double pullout bin

To suit 300mm cabinet 495.43.004



Ninka 4.2L Bio Bin To suit 400mm cabinet 495.43.002



Häfele Worktop waste bin 502.94.002 5L 11L 502.94.000



2x 20L Oska Waste Bin Combo

To suit 450mm cabinet 561.00.015



Hailo 2 X 33L Laundry pullout hamper To suit 450mm cabinet 502.72.722



Häfele 1 X 35L Oska laundry hamper To suit 450mm cabinet 495.43.303



Häfele Ironfix drawer mount ironing board To suit 450mm drawer 568.60.710

# CABINET LIGHTING





# THE EXPERIENCE OF FOUR GENERATIONS.

With the LOOX5 LED lighting system by Häfele it is easy to develop and plan flexible light ideas. The flexibility is a result of a wide selection of different components ranging from light fixtures to switches.

After four generations of development and research our comprehensive range of downlights, strip lights and drawer lighting ensure the perfect atmosphere for your project every time.



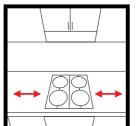


## PLANNING TIPS

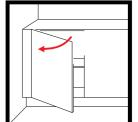
### What We Recommend



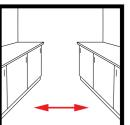
For ease of plumbing, place a dishwasher near the sink and allow a minimum 600mm space to 'house' it.



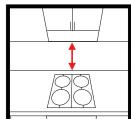
Allow a minimum 450mm either side of the cooktop for safety and extra working space.



Leave space between a cabinet and your wall so doors can be fully opened and the cabinet easily accessed.

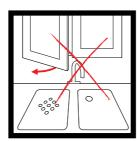


Allow a minimum 1.2m between opposite cabinets for maneuverability.



Allow a minimum 650mm between your cooktop and rangehood.

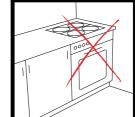
### What Not To Do



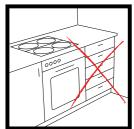
Don't place tall tapware in front of an opening window.



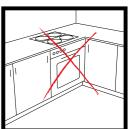
Don't place drawers in a corner where they can block other cabinets.



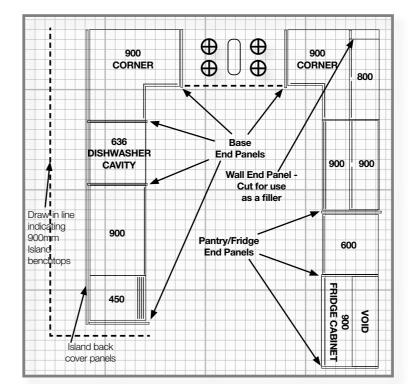
Don't place a cooktop next to a wall where it can cause overheating. Allow a minimum 450mm on either side.



Don't install a full set of drawers next to a cooktop. This can provide easy access to a hot cooking area for young children.



Don't place your dishwasher or stove in a corner where it can block other cabinets.



# **DESIGN HINTS** & TIPS

### Kitchen Design Example

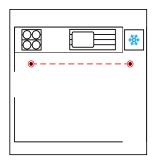
Shown here is a sample of a kitchen design. This design highlights the cupboards used, and indicates where panels should be used. You'll notice that we have marked in a solid line, indicating the wall perimeter of the kitchen.

### THINK ABOUT THESE THINGS AND MAKE A LIST:

- > How will your family use it?
- Do you need more storage than you have now?
- Do you need more drawers or places to store pots and pans?
- Will you need space for a dishwasher?
- Is a pantry an option?

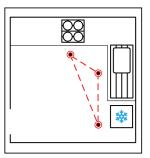
### THE WORKING TRIANGLE:

Consider the natural flow between work zones in the kitchen. This work path is often referred to as the 'working triangle'. The working triangle illustrates the path between the most frequently used work areas, such as the fridge, sink and cooking appliances. Reducing the size of the working triangle will save you time and effort in your new kitchen. Using these four common kitchen layouts (Straight line, L-shape, U-shape and Galley), and referring to the working triangle, select the design most suited to your new kitchen.



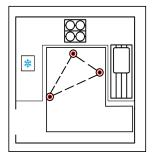
### STRAIGHT LINE KITCHEN

This layout is best when the space available for your new kitchen is limited. There is no working triangle shown because the workflow is based on a straight line.



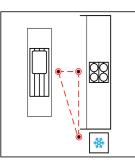
### L-SHAPED KITCHEN

One of the most common layouts is the L-shaped kitchen, ideal for homes incorporating a small table for dining in the kitchen space.



### U-SHAPED KITCHEN

If you have a large room, and want the most efficient working triangle, then the U-shaped kitchen is ideal. It is also perfect for the demands of a family, offering maximum storage space with many wall cabinet options.



### GALLEY KITCHEN

This layout is featured in many homes, as it provides two opposing working and storage areas. Add a couple of bar stools to the island unit and this becomes a great kitchen for entertaining. Ideal for open plan living.

## MEASURING TIPS

The first thing you need when you're thinking about a new kitchen is a working plan of your space. It's your starting point for designing, costing and building your perfect kitchen. We'll show you how to measure your kitchen space, locate your various services and fixtures, and then sketch your space on the grid provided.

With this sketch, you'll be able to plot a kitchen that suits your space and your needs. It is well worth taking the time to do this step correctly. It doesn't have to be a work of art, but it does need to be accurate.

### 1. Begin By Measuring Your Walls

When measuring the length of your walls, ideally measure at approximately 1m from the floor, keeping the measuring tape taut at all times (grab a friend to help with this step!). Starting in one corner of the room, measure to the adjacent wall and write down the measurement in millimetres.

Go all around the room until all walls are measured.


On a spare piece of paper, create a guick, rough sketch of your room shape and note your measurements against it as you move around the room. This will help to ensure you don't accidentally muddle up your measurements later on!

### 2. Measure Your Ceiling Height

You'll need to know where to position the cabinetry on your wall, and that you have enough room for them. It's best to measure your ceiling height in several places, as floors can be uneven. Write down your measurements.

### 3. Create A Sketch

Use the grid on the next page to create a sketch of your kitchen floor plan, and then transfer your measurements. See below for example.



### 4. Measure Your Fixtures

Measure any windows and doors, remembering to always measure from the outside edge of the architrave. Also take measurements of their location on the wall, i.e. how far is the window located from the corner of the wall and how high is it from the floor.

### 5. Locate Your Services

Find all your utility and services like electrical points, gas and plumbing and mark the relevant symbols onto your plan. Again, remember to note their height and position on the wall.

Symbols for the different utilities are shown below.

**UTILITIES SYMBOLS** 





A PHONE JACK G GAS OUTLET ( ELECTRICAL OUTPUT O WATER OUTPUT

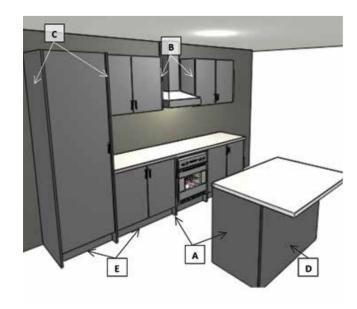


If you're still a bit uncertain about measuring up your kitchen properly, ask one of our kitchen expert's in-store for more information.

Principal Kitchens | 53 52 | Principal Kitchens

# **END PANELS & CAVITIES**

### **Types Of Panels And Their Purposes**



There are five types of panel you can install to give your new Here are some useful measurements when planning out your kitchen a clean finish. Each panel has a different purpose,

### A. Base End Panel Finishing exposed sides of base cabinets; placed either side of dishwasher cavity.

### B. Wall End Panel

Finishing exposed sides of wall cabinets; used as filler panels (after cutting).

### C. Pantry End Panel

explained below.

Finishing exposed sides of pantry cabinets; to create a fridge box (the sides of the fridge wall cabinet); used as filler panels.

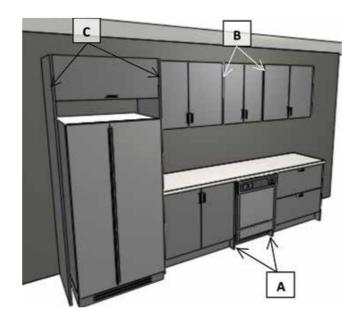
### D. Island Back Panel

Finishing the cabinet backs of an island bench.

### E. Kickboard

Hides adjustable feet of the base and pantry cabinets.

### **Kitchen Cavities**



kitchen cavities, commonly spaces for dishwasher and fridge.

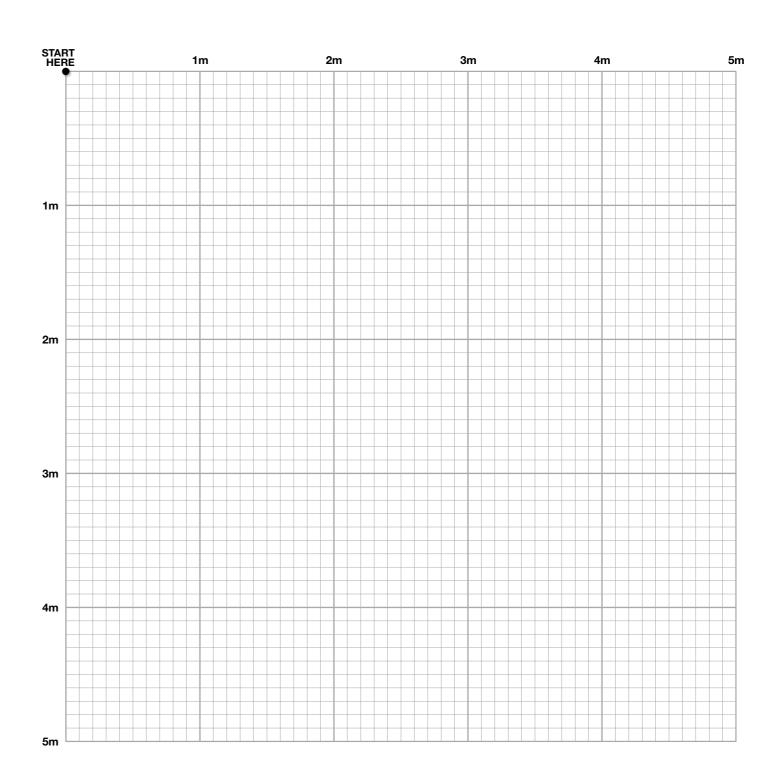
Dishwasher cavity: Leave a space of 636mm or more between two base cabinets. Base end panels are 18mm thick, so when you fix a panel to each exposed cabinet side there'll be at least 600mm of space for your dishwasher.

When using end panels for a dishwasher cavity, use wall end panels either side of a 600mm wall cabinet to keep alignment of your base and wall cabinets.

Fridge cavity: A space of 900mm in width should be sufficient, but check before you go ahead. You can also choose to mount an overhead fridge cabinet, between two pantry end panels. As the image shows, the fridge wall cabinet will mount to the front of the pantry end panels.

# **DESIGN SPACE**

Measure and map out doors and windows. Make a note of which way they open. Locate and mark your plumbing and electrical outlets. Transfer all your measurements to the grid, and start designing!



Principal Kitchens | 55 54 | Principal Kitchens

## **DELIVERY & INSTALL**

### **Home Delivery**


Your Principal kitchen is available for you to take home from your local store, flat-packed for transportation. Or we can arrange delivery to your home if you'd prefer, for an additional fee. Just ask one of our staff for more information.



### **Install It Yourself**

The Principal kitchen range is conveniently packed, making it simple for you to assemble and install.

All cabinets are pre-drilled with all assembly hardware included. Alternatively, speak to our staff who will be able to refer you to a suitable local trade professional to quote for the installation of your kitchen.



A new kitchen doesn't have to be hard work, this helpful planning guide is full of tips and advice to help you create your dream kitchen. First up, you need to think about the basics. What do you need from your kitchen? This is probably the most important question, because apart from looking great it really needs to function well.

### **IMPORTANT - PLEASE READ:**

All information and tips in this publication are of a general nature only and The Independent Hardware Group does not warrant the accuracy or completeness of the information and tips in this publication. This publication is not intended to be a substitute for expert advice. The Independent Hardware Group advises you to always consult an experienced and qualified person when undertaking jobs of this kind (including consulting a qualified trades person such as an electrician or plumber where relevant expert services are required). You should also consider any safety precautions that may be necessary when undertaking the work described in this publication (including wearing any necessary safety equipment such as safety glasses, goggles or ear protectors or hard hats). The information and tips in this publication are provided on the basis that The Independent Hardware Group excludes all liability for any loss or damage which is suffered or incurred (including, but not limited to, indirect and consequential loss or damage and whether or not such loss or damage could have been foreseen) for any personal injury or damage to property whatsoever resulting from the use of the information and tips in this publication. The Independent Hardware Group also notes that there may be laws, regulations or by-laws with which you must comply when undertaking the work described in this publication. You should obtain all necessary permissions and permits from council and/or any other relevant statutory body or authority before carrying out any work. Colours shown are as close as possible to actual product colours. Always confirm your choice with the sample products shown on the in-store displays. Independent Hardware Group reserves the right to correct any printing errors.

Mitre 10 Australia Pty Ltd ABN 98 009 713 704. Home Timber & Hardware Group Pty Ltd ABN 64 004 037 049

## WARRANTY INFORMATION

### **Warranty Against Defects**

- 1. Our goods come with guarantees that cannot be excluded under the Australian Consumer Law. You are entitled to a replacement or refund for a major failure and for compensation for any other reasonably foreseeable loss or damage. You are also entitled to have the goods repaired or replaced if the goods fail to be of acceptable quality and the failure does not amount to a major failure. Where a failure does not amount to a major failure, the Independent Hardware Group is entitled to choose between providing you with a repair, replacement or refund. To obtain compensation, you would need to provide documentary evidence of the loss or damage suffered, and documentary evidence that such loss or damage was a reasonably foreseeable consequence of a failure by the Independent Hardware Group to comply with a consumer guarantee under the Australian Consumer Law. Such evidence may include photographs, statutory declarations, receipts or reports (eg from your doctor), depending on the loss or damage.
- 2. In addition to all rights and remedies to which you may be entitled under the Competition and Consumer Act 2010 and any other relevant legislation, the manufacturer warrants Principal kitchens to be free from defects in workmanship for a period of 10 years from the date of purchase.
- 3. In order to claim under this warranty simply visit the Independent Hardware Group store (Mitre 10, Home Timber & Hardware, Thrifty-Link or True Value Hardware), along with proof of purchase (typically this will be a receipt) and evidence of the fault (for example, a photo of the fault in the relevant product). Any cost incurred by you in bringing the product or evidence of the fault to the service desk will be borne by you.
- An inspection may be required. We will then arrange, at our option or at the option of the manufacturer, to either repair or replace the product, or refund your money and take back the product in accordance with our Returns Policy, a copy of which is available in store.
- 4. Our liability under this manufacturer's warranty is subject to us being satisfied that a defect was caused by defective workmanship, and was not caused by or substantially contributed to by other factors or circumstances beyond our control, including (but not limited to) defective installation, maintenance or repair, alteration or modification of the product in a manner not recommended by the manufacturers or any neglect, misuse or excessive use.
- 5. The benefits conferred by this manufacturer's warranty are in addition to all rights and remedies conveyed by the Competition and Consumer Act 2010, and any other statutory rights to which you may already be entitled, and this warranty does not exclude, restrict or modify any such rights or remedies that are implied by law.
- 6. This warranty is provided by the Independent Hardware Group Mitre 10 Australia Pty Ltd ABN 98 009 713 704. Home Timber & Hardware Group Pty Ltd ABN 64 004 037 049. 1/19 Corporate Drive, Heatherton, VIC 3202. Phone: 1300 880 440.

### **Outdoor Kitchen warranty**

Principal Outdoor Kitchens are supported by a 10 year warranty for further information please vist www.principalkitchens.com.au

### Milano Appliances warranty

Milano Appliances warranty All Milano by Häfele appliances come with a 2 year manufacturer's warranty from date of purchase. To extend your warranty by an additional year free of charge, register your appliance within 90 days from date of purchase. If you do not register, your warranty will be the standard 2 year manufacturers warrant.

### Sinks 20 years

Detailed warrant information supplied with all products.

### Mixer Taps 2 years and WELS Cartridge 5 years

Detailed warrant information supplied with all products.

### Polytec Benchtops and Desire Tempo doors 7 years

Detailed warrant information supplied with all products.



**HAFELE** 

# **ESSENTIALS CHECKLIST**

Have you marked on your plan before designing:

Every great kitchen project needs to have all the essential components. Use this checklist to make sure you have all your bases covered before you build.

	Water and waste						
	Doorways and windows						
	Electrical, gas outlets and existing lighting						
на	ve you selected your finishes:						
	Doors and drawer fronts						
	Benchtop						
	Splashback						
	Wall paint						
	] Flooring						
Have you included these essentials in your design:							
П	Fridge						
_	_						
	Handles for your cupboards						
	Oven						
	_						
	Sink						
	Lighting						
	Bin						
на	ve you selected your functional storage	?:					
	Overhead storage		Pantry solutions				
	Drawer organisation		Base storage				
	Waste & Laundry management		Corner solution				

Maximising the value of space. Together.

Available from your leading independent hardware store:						
www.principalkitchens.com.au						
_	び回じ					



